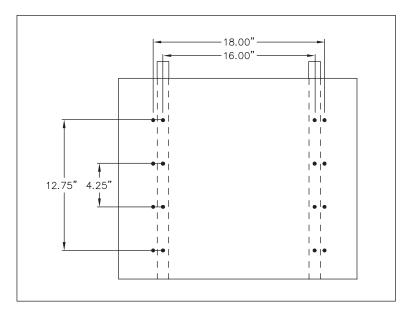


# 6" Depth EZ-FOLD™ Wall Mount Bracket, 8 RMS

N S T A L L A T I O N I N S T R U C T I O N S

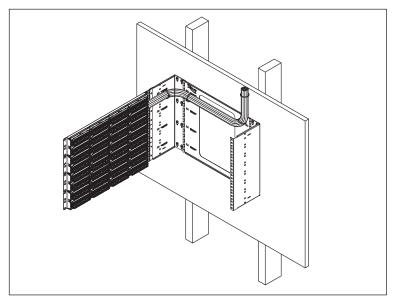


Step 2. Align mounting holes to the semi-tighten screws and mount the bracket. Tighten all screws securely before mounting equipment.

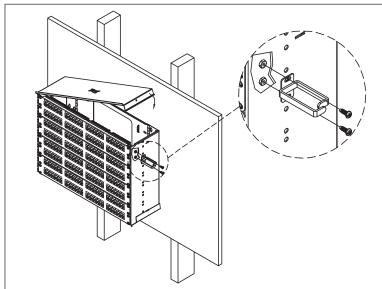
- Step 1. Pre-drill screws onto the wall surface, but do not tighten completely.

  Use inner mounting holes positioned at 16.00" to secure bracket to studs.
- Use outer mounting holes positioned at 18.00" to secure bracket to board.

Note: Screws not included. It is recommended to use a level for accurate mounting.



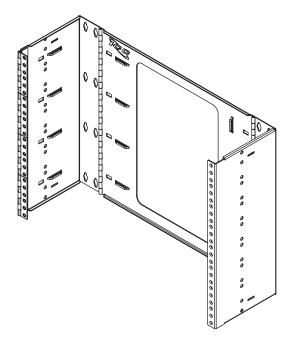
Step 3. Route and secure cable bundle(s) to the bracket as shown.



- 1. Complete installation by installing covers on top and bottom of bracket.
- 2. Metal rings can be mounted along the sides of the bracket for cable management. Note: To secure the rings, use #12-24 machine screw nut with lock washer or #12-24 flange nut. (Not sold by ICC)

# 6" Depth EZ-FOLD™ Wall Mount Bracket, 8 RMS

INSTALLATION INSTRUCTIONS

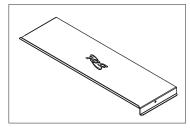


Item No.	Description	Rack Mount Spaces	Weight Capacity
ICCMSABR68	19.30" L X 14.00" H X 6" D	8	80 lbs

## FEATURES AND BENEFITS

- Made of heavy duty steel and supports up to 80 lbs. of equipment
- Hinged every 2 rack mount spaces for easy maintenance
- 6" depth to hold network and phone equipment
- Cable tie anchors are positioned throughout the bracket to help organize cable
- Compatible with standard 19" width equipment and EIA-310-D hole pattern

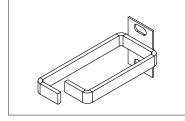
### OPTIONAL ACCESSORIES



**EZ-FOLD Wall Mount Bracket Cover** 

#### **ICCMSHBCVR**

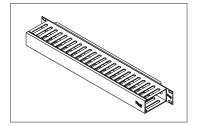
- Top coverMounts on top
- Helps protect equipment and cables
- Strong steel construction



Metal Cable Management Rings, 10 Pk

ICCMSCMPT1 1.70" Single, Vertical ICCMSCMPT2 3" Single, Vertical

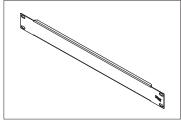
- Metal construction for durability
- Single sided rings



**Single Horizontal Finger Ducts** 

ICCMSCMA41 1.58" H x 3.15" D, 1 RMS ICCMSCMA42 3.15" H x 3.15" D, 2 RMS

- For front cable management
- Durable steel base with plastic fingers
- Includes slide-on cover



Blank Panels

ICCMSCMPB1 1.75"H x 19"W, 1 RMS ICCMSCMPB2 3.50"H x 19"W, 2 RMS ICCMSCMPB3 5.25"H x 19"W, 3 RMS

- Fills empty spaces between mounted equipment
- Strong steel construction

888-ASK-4ICC

csr@icc.com

icc.com