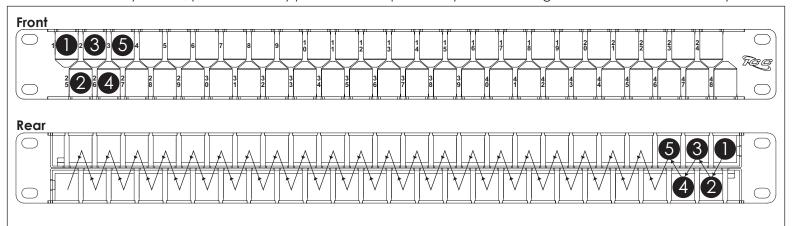


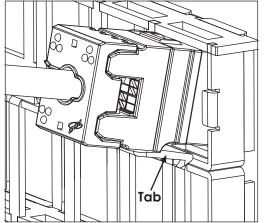
# 48-Port HD Blank Patch Panel,

IMPORTANT: Before you start, please carefully plan the entire panel's layout. Removing the connectors can be very difficult.

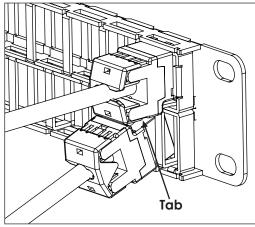


Step 1. Insert connectors into the patch panel in staggered order. For example, start with Port 1, then Port 25, then Port 2, then Port 26, and so on.

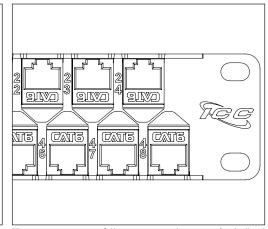
#### **How to Install Connectors**



Step 2A. Insert the top row by tilting up 45 Step 2B. Insert the bottom row by tilting down The upper row of the connectors are installed degrees with the tab down.

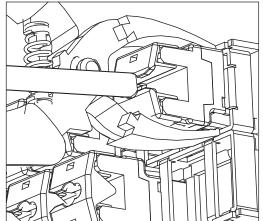


45 degrees with the tab up.

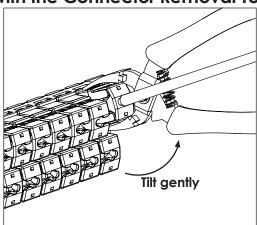


upside down.

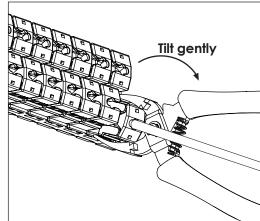
### How to Take Out Connectors with the Connector Removal Tool



properly onto the tab.



Note: Connector will break if tool is not placed top row, squeeze the tab and tilt the tool bottom row, squeeze the tab and tilt the gently and slightly upward.



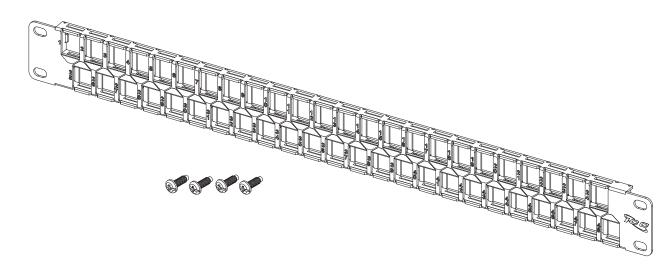
Step 1. Clamp the tool onto the connector. Step 2A. To remove connectors from the Step 2B. To remove connectors from the tool gently and slightly downward.

888-ASK-4ICC

csr@icc.com

icc.com

# 48-Port HD Blank Patch Panel, 1 RMS

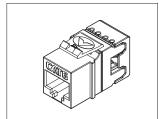


| Item #     | Description                         | Screws     |
|------------|-------------------------------------|------------|
| IC107BP481 | 48-Port HD Blank Patch Panel, 1 RMS | (4) #12-24 |

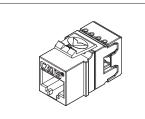
#### FEATURES Ν D В E N FFITS

- High density (HD) design maximizes connectivity within each rack mount space
- Steel construction for strength and long lasting use
- Configurable with all of ICC's HD data, voice, audio, video and fiber optic modular connectors
- Modular connectors mount flush with the front of the panel
- Designed with staggered ports, so patch cords can be installed and removed easily

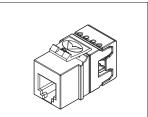
#### OPTIONAL ACCESSORIES



CAT 6 HD Modular Connector IC1078F6xx1 CAT 6. HD IC107F6Cxx<sup>2</sup> ValuePack, 25pcs.



CAT 5e HD Modular Connector IC1078F5xx<sup>1</sup> 1 piece IC107F5Cxx<sup>2</sup> ValuePack, 25pcs.



Voice HD Modular Connector IC1076F0xx<sup>1</sup> 1 piece IC1076FCxx³ ValuePack, 25pcs.



JackEasy™ Termination Tool ICACSPDTEH



Connector Removal Tool

- •Terminates HD & EZ connectors
- Cuts all 4 pairs or wires
- Blades included

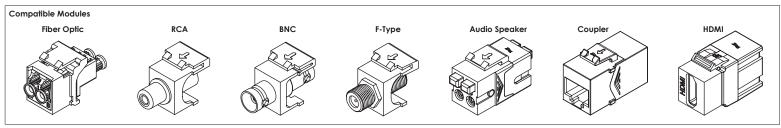
•Removes modular connectors

<sup>1</sup>Color (xx)= AL, BK, BL, GN, GY, IV, OR, PR, RD, WH, YL

<sup>2</sup>Color (xx)=BK, BL, IV, OR, RD, WH

<sup>3</sup>Color (xx)=IV, WH

Color Key: AL-Almond, BK-Black, BL-Blue, GN-Green, GY-Gray, IV-Ivory, OR-Orange, PR-Purple, RD-Red, WH-White, YL-Yellow



888-ASK-4ICC

csr@icc.com

icc.com