



# Access & Power Integration Solution

Altronix T2MK7F8 kit consists of Trove2 enclosure and TM2 Altronix & Mercury backplane with 24VDC @ 10A power supply/charger, 12VDC voltage regulator, eight (8) fuse protected output dual voltage power distribution module and eight (8) fuse protected output access control module. This kit also accommodates various combinations of Mercury\* boards for up to eight (8) doors in a single enclosure. Trove simplifies board layout and wire management, reduces installation time and labor costs.

#### \*Also compatible with these authentic Mercury partners:

AccessNsite, Avigilon, BadgePass, BluBox, Feenics, Genetec, Identicard, IMRON, Johnson Controls, Kastle, Keri Systems, Lenel/S2, LockState, Maxxess, Midpoint Security, NLSS, Open Options, Panasonic Video Insight, Quintron, RS2, Schneider Electric, Vanderbilt





## Key Features

- Accommodates the following Mercury controllers:
   Mercury: LP1501, LP1502, LP2500, LP4502, MR16IN, MR160UT, MR50, MR52, MR62e, MUX8
- Convenient knockout configuration:
  - One (1) single knockout 2.415" (2" Conduit)
  - Sixteen (16) double knockouts 1.362" (1" Conduit) / 1.115" (3/4" Conduit)
- 16 AWG galvanized steel backplane simplifies board layout and wire management
- Supervision
  - AC Fail

- Supervision (cont'd)
  - Low Battery and Battery Presence
  - Low power shutdown
- Agency Listings:
- All Altronix components of this Trove kit are UL Listed sub-assemblies. Please refer to the Sub-Assembly Installation Guides for further information
- UL: UL294 Access Control System
- cUL: CAN/ULC s319-05 Electronic Access Control Systems
- CE European Conformity.
- Enclosure accommodates up to four (4) 12VDC/12AH batteries
- Lifetime Warranty\*

## Accessories (order separately)



## LINQ2 - Network Supervision

Altronix LINQ2 Network Communication Module provides remote supervision, control and monitoring over LAN/WAN

- Remotely reports accurate power diagnostics
- Controls power and resets devices
- Reports system diagnostics via Email



#### WM5, WM25, WM100 - Magnetic Cable Tie Mounts

Altronix WM5, WM25, and WM100 are packs of 5, 25 or 100 magnetic cable tie mounts respectively. They accommodate standard zip ties or velcro straps. These are ideal for wire management in our Trove series.



#### MM4, MM8, MM12, MM24 - Magnetic Mounting Solution

Altronix mounting magnets accommodate screws and nylon standoffs to allow for mounting various boards/ accessories in any metal enclosure or backplane.

<sup>\*</sup>Altronix Power Supply/Chargers and Sub-Assemblies only



Access & Power Integration Solution

# TRIVE

-Specifications

Power Supply (eFlow104NB):

Input

Voltage 120VAC, 60Hz, 4.5A max.

Input Fuse 6.3A/250V.

**Outputs** 

Voltage 24VDC @ 10A
Auxiliary 1A (unswitched)
Protection Overvoltage protection
Filtered and regulated

**Battery Backup** 

Type Sealed lead acid or gel type

Fuse Rating 10A/32V

Failover Upon AC loss, instantaneous

Fire Alarm Disconnect

Supervised Latching or non-latching

EOL 10K Resistor

Supervision

AC Failure Form "C" contacts
Battery Form "C" contacts

Low DC Power Shutdown

Shuts down DC output terminals if battery voltage drops below 70-75% for 24V units (depending on the power supply).

Prevents deep battery discharge.

Indicators (LED)

AC Input 120VAC is present

DC Output Powered

Battery Discharged or not connected

**Dual Input Power Distribution Module (PDS8):** 

Input

Voltage 12VDC from VR6 and 24VDC from eFlow104NB.

Input Fuse 10A/32V.

Outputs

Voltage 12VDC and/or 24VDC. Any of the eight (8) power outputs are selectable

to follow power Input 1 or Input 2.

Individual outputs may be set to OFF position for servicing.

**Outputs Ratings** 

Fuses 3A/32V.

Indicators (LED)

DC Output Eight (8) individual output LEDs.

Green: 12VDC Red: 24VDC Voltage Regulator (VR6):

Input

Voltage 24VDC from eFlow104NB

Output

Voltage 12VDC
Current 6A continuous
Other Surge suppression

Indicators (LED)

Input 24VDC is present

Output Powered

**Access Power Controller (ACM8):** 

Input

Voltage 24VDC from eFlow104NB

Input Fuse 10A/250V

Outputs

Voltage 24VDC

Eight (8) 24VDC independently controlled fused outputs:

a) Fail-Safe and/or Fail-Secure power outputs Form "C" Relays rated 28VAC or VDC @ 2.5A

b) Auxiliary power outputs (unswitched)

c) Any combination of the above

Output Fuses 3.5A/250V

Indicators (LED)

Red LEDs Outputs are triggered (relays energized)

Green LED FACP disconnect is triggered

T2MK7F8 Kit:

**Agency Listings** 

All components of this Trove kit are UL Listed sub-assemblies. Please refer to the corresponding Sub-Assembly Installation Guides

for further information.

CE European Conformity

Physical and Environmental:

Dimensions (H x W x D)

27.25" x 21.5" x 6.5" (692.2mm x 546.1mm x 165.1mm).

Weight (approx.)

Product 40.1 lb. (18.2 kg) Shipping 43.85 lb. (19.9 kg)

Temperature

Operating 0°C to 49°C (32°F to 120°F)
Storage -20°C to 70°C (-4°F to 158°F)

Relative Humidity 85% +/-5% BTU/Hr. (approx.): 145 BTU/Hr.




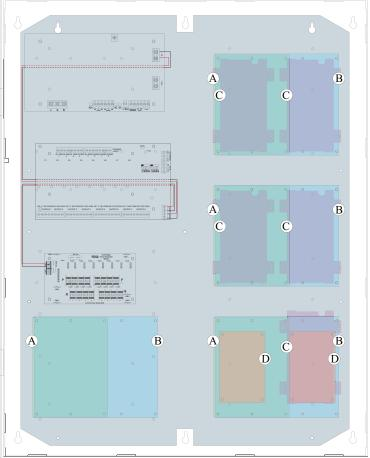
Access & Power Integration Solution



# **Access Controller Position Chart for the Following Models:**

Mercury	Pem Mounting
LP2500, MUX8	A
LP1502, LP4502, MR52, MR16IN, MR160UT	B
LP1501, MR62e	(C)
MR50	D







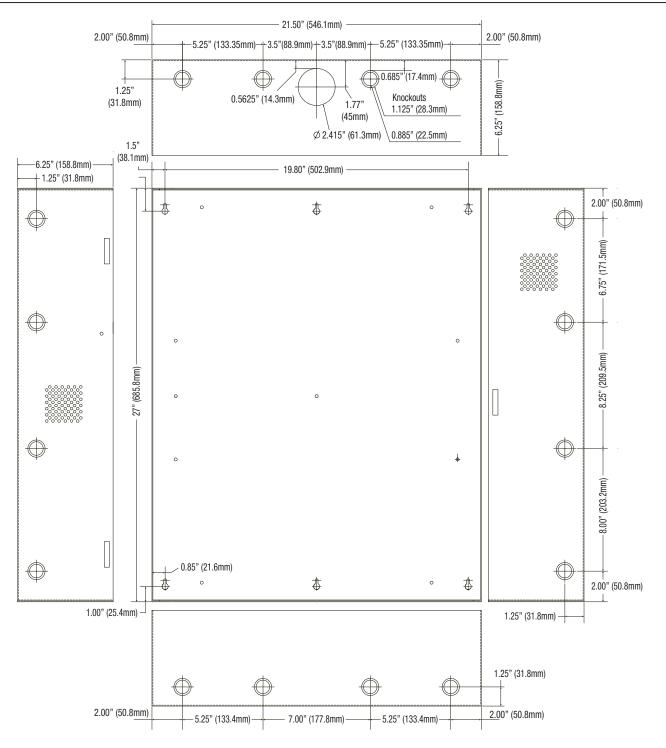
Access & Power Integration Solution



# -Dimensions and Drawing

Dimensions (H x W x D approximate)

27.25" x 21.5" x 6.5" (692.2mm x 546.1mm x 165.1mm)



Lifetime Warranty