Yale



1

4

7

0

3

6

9

 $\checkmark$ 

2

5

8

0

Touchscreen Lock



Key-Free Keypad Lock



Key-Free Touchscreen Lock

# Yale Pro°2



Let Yale Get the Door <sup>™</sup> with a suite of keyless door locks designed to secure and simplify your life.

Whether you are looking for a keyed or key-free option, or a touchscreen or keypad version, Yale has a Yale Pro<sup>®</sup> 2 lock designed for you.

Enjoy peace of mind, protected by Yale Pro<sup>®</sup> 2 Locks with 180 years of security expertise built in.





Smart app programming Use the Yale Access app, at the door, for simple programming and creating entry codes ΪÖ

No professional installation needed Replaces your deadbolt on most standard doors using just a screwdriver



Unlock your way Use the keypad, Yale Access app on your smartphone or Apple Watch at the door, or Auto-Unlock.









Upgrade when you're ready

Add a Wi-Fi Smart Module to your lock for away from home access and added smart home features

### **Trusted every day**

### Yale Pro<sup>®</sup> 2 Features



Auto-Unlock

Let us unlock the door for you when you get home, with optional Auto-Unlock



#### **Keypad access** Easy for the whole family to

use, create unique codes for everyone that needs access

### Ð

Apple Watch® Leave your keys and phone

behind, just use your Apple Watch to unlock the door



Auto-Lock with DoorSense® Rest easy knowing your door is locked when you want it to be with optional Auto-Lock



Works with most entry doors Compatible with standard US and Canada entryway doors



V

**Security you can trust** Commercial Grade 2 certified and secured by advanced app features and encryption <u>9</u>

Share access

Manage entry codes or virtual keys with people you trust



#### Battery Back-Up

Never lose power, key free models can be energized with a 9V battery



#### **Optional settings**

Customize auto relock, privacy mode and tamper alarms within the lock settings

### Add a Yale Smart Module



Upgrade any Yale Pro® 2 lock to work with your smart home or alarm system.\* Just plug a Yale Smart Module into the slot above the lock's battery compartment. Modules may be sold separately.

 $\star$  Features may vary with smart home or alarm system.

|                       | Gwave<br>PLUS   |
|-----------------------|---|
| ₽₽                    | Monitor, lock and unlock from anywhere                |
| $\widehat{\Box}$      | View access history of who's entered your home        |
|                       | Receive notifications on your smartphone              |
|                       | Set schedules or routines for your lock for your lock |
| $\underline{Q}_{\pm}$ | Give access to friends and family from anywhere       |

## Works with Yale Access



#### Smart app programming

Use Yale Access at the door, for simple programming and creating entry codes

| 9:41      | 1461 Topar Ave                        |
|-----------|---------------------------------------|
|           | ACTIVITY                              |
|           | TODAY                                 |
| 5:00 PM   | Ansley Wood Locked Front<br>Door      |
| 5:00 PM   | Front Door Closed                     |
|           | Front Door Opened                     |
| 4:58 PM Ⴓ | Ansley Wood Unlocked<br>Front door    |
| 1:25 PM   | Lucas Valenzuela Locked<br>Front Door |
| 1:25 PM   | Front Door Closed                     |
| 1:24 PM   | Front Door Opened                     |
| 1:24 PM   | Front door with Entry code            |
| 8:30 AM   | Ansley Wood Locked Front<br>Door      |
| 8:30 PM   | Front Door Closed                     |
| •         | E 🔺 🕸                                 |
|           |                                       |

#### See access history

Check who had access to your home, and when

| 11           | 1 T   |      |
|--------------|---|------|
| 9:41         | 1461 Topar Ave                              | e    |
|              | GUEST LIST                                  |      |
| <u>6</u>     | David Austin                                |      |
|              | OWNERS                                      |      |
| S I          | ucas Valenzuela                             | •    |
| <b>()</b>    | Ansley Wood                                 |      |
|              | GUESTS                                      | Sec. |
| <b>(</b> ) E | Elena Fisher                                |      |
|              | ENTRY CODE ONLY                             |      |
|              | Sarah Harris<br>ALWAYS                      | •    |
| <b>()</b>    | Emily Heidrick<br>// W F 10:00 AM – 4:00 PM | •    |
| •            |   | •    |

#### Share access with others

Manage entry codes or virtual keys for people you trust

#### Customize your lock

Yale access

1461 Topar Ave

SETTINGS

House Name & Photo Edit House Owners

 $\dot{\overline{0}}$ 

Access settings, see battery life and more, all from the app

### Connects with:





### Smart together:





### Models

Yale Pro® 2 Keypad Lock YRD614



Yale Pro® 2 Key-Free Keypad Lock YRD634



Yale Pro® 2 Touchscreen Lock YRD624



Yale Pro® 2 Key-Free Touchscreen Lock YRD654





PO5 Lifetime Brass

| Selection  | Yale Pro® 2<br>Keypad Lock<br>YRD614                                 | Yale Pro® 2<br>Touchscreen Lock<br>YRD624                            | Yale Pro® 2<br>Key-Free Keypad Lock<br>YRD634                        | Yale Pro® 2<br>Key-Free Touchscreen Lock<br>YRD654                   |
|--|--|--|--|--|
| <b>Bluetooth</b><br>Satin Nickel<br>Black Suede<br>Oil Rubbed Bronze<br>Lifetime Brass | YRD614-BLE-619<br>YRD614-BLE-BSP<br>YRD614-BLE-0BP<br>YRD614-BLE-P05 | YRD624-BLE-619<br>YRD624-BLE-BSP<br>YRD624-BLE-0BP<br>YRD624-BLE-P05 | YRD634-BLE-619<br>YRD634-BLE-BSP<br>YRD634-BLE-OBP<br>YRD634-BLE-P05 | YRD654-BLE-619<br>YRD654-BLE-BSP<br>YRD654-BLE-0BP<br>YRD654-BLE-P05 |
| Available<br>Finishes  |  |  |  |  |

619 Satin Nickel

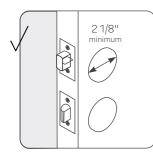
BSP Black Suede

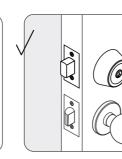
OBP Oil Rubbed Bronze

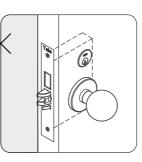
### Yale Pro<sup>®</sup> 2 Specifications


| Door Specifications              | <ul> <li>Face Bore 21/8" or 11/2"</li> <li>Edge Bore 1"</li> <li>Backset 23/8" or 23/4"<br/>(adjustable latch)</li> <li>Door Thickness 13/8" - 21/4"</li> </ul> | Warranty   | for the original owner, one year<br>warranty for electronics and<br>lifetime limited warranty for finish<br>and mechanical operation.  |
|----------------------------------|---|--|--|
| Strikes / Latches                | Strike Plate 1" x 2 1/4" RC<br>Round Corner<br>Latch 2 3/8" or 2 3/4" Adjustable<br>Latch Faceplate 1" x 2 1/4" RC<br>Round Corner                              | Temperature Range  | Outside Temperature Range<br>-30°C to 60°C = -22°F to 140°F<br>Inside Temperature Range<br>-15°C to 70°C = 5°F to 158°F<br>Battery Temperature Range<br>-10°C to 55°C = 14°F to 131°F<br>Storage Temperature Range<br>-40°C to 85°C = -40°F to 185°F |
| Keyway                           | KW-1 5 Pin<br>(keyed models come with 1 key)  | In the Box   | <ul> <li>Yale Pro<sup>®</sup> 2</li> <li>DoorSense</li> <li>Deadbolt and Strike Plate</li> <li>Mounting Hardware</li> <li>Key (keyed models)</li> <li>4 AA Batteries</li> <li>Door Template</li> <li>Installation Manual</li> </ul>                  |
| Handing<br>Durability & Security | Self-handing<br>ANSI/BHMA Grade 2 certified,<br>90 min fire rated and IPX5 rated  |  |  |
|                                  |   | Optional Accessories   | Yale Wi-Fi Smart Module<br>Yale Z-Wave Smart Module  |
|                                  |   | Product Measurements<br>YRD614; YRD624<br>Exterior<br>Interior<br>YRD634; YRD654<br>Exterior<br>Interior | .8" L x 2.6" W x 4.9" H<br>1.7" L x 2.7" W x 4.9" H<br>.6" L x 2.5" W x 3.7" H<br>1.7" L x 2.7" W x 4.9" H   |

### Lock compatibility









**24/7** 1-855-213-5841 | 24/7 Email: Support@yalelock.com

Yale Home ShopYaleHome.com

Yale<sup>®</sup>, Yale Pro<sup>®</sup> 2, and DoorSense<sup>®</sup> are registered trademarks of Master Lock Company LLC and its affiliates. Amazon, Alexa, and all related logos are trademarks of Amazon.com, Inc. or its affiliates. Android, Google Play, Google Home, and the Google Play logo are trademarks of Google LLC. To control this HomeKit-enabled accessory, the latest version of iOS or iPadOS is recommended. Controlling this HomeKit-enabled accessory automatically and away from home requires a HomePod, HomePod mini, or Apple TV set up as a home hub. It is recommended that you update to the latest software and operating system. Use of the Works with Apple badge means that an accessory has been designed to work specifically with the technology identified in the badge and has been certified by the developer to meet Apple performance standards. Apple is not responsible for the operation of this device or its compliance with safety and regulatory standards. Apple, Apple Home, Apple Watch,

HomeKit, HomePod, HomePod mini, iPad, iPad Air, iPhone, and tvOS are trademarks of Apple Inc., registered in the U.S. and other countries and regions.