

Technology that saves lives

Genesis LED EG1 Series

Compact Notification Devices



Overview

Genesis LED EG1 Series horns and LED strobes feature a sleek low profile design and energy-efficient technology that makes them less expensive to install and operate by reducing overhead. High performance LEDs require fewer circuits and power supplies. These new appliances are designed with energy-efficiency and life safety in mind.

Genesis LED EG1 Series uses high efficiency optics, combined with patented electronics, to deliver a highly controlled and efficiently focused light distribution pattern in exchange for lower current requirements. Strobes feature field-selectable 15, 30, or 75 cd light output.

Compared with Xenon-type strobes, Genesis LED EG1 Series appliances need fewer power supplies and often smaller wire gauge, which lightens conduit requirements. They are also backwards compatible with legacy strobes, so there's no need to replace all your existing devices to upgrade to new LED technology. In fact, EG1 strobes can be mixed on the same circuit and used in the same field of view as Xenon-based strobes. This makes Genesis LED EG1 Series ideal for new installations and retrofits alike.

Field-configurable sound output levels provide the flexibility modern life safety projects demand, while the Genesis LED control protocol keeps multiple strobes on compatible NAC circuits synchronized to well within NFPA 72 requirements.

Serviceability is another area where EG1 Series appliances shine. The innovative under-cover diagnostic test points provide easy access to device circuit testing while mounted.

Standard Features

High Performance LED Strobe Technology

- Ultra low device current consumption
- High efficiency optics
- Selectable 15, 30, or 75 cd light output
- LED devices may be mixed with legacy Xenon strobes

Efficient Audible Output

- Selectable high or low dB horn output
- Selectable temporal or steady horn output
- Improved audio frequency range for better wall penetration

APPROVED

• Low-profile Design

- Compact design single gang mounting
- Ultra-slim—protrudes about 1" from the mounting surface
- Attractive appearance no visible mounting screws

Multiple Cover Options

- Order with FIRE markings or no FIRE markings in both red and white
- Change markings at any time with quick-swap covers

Easy to Install

- Diagnostic test points streamline device circuit testing
- Fits standard 1-gang electrical boxes, no trim ring needed
- Optional trim ring available for 4-inch square boxes
- Slide switches for field configuration
- 12 to 18 AWG in-out screw terminals for quick wiring

Application

Strobes

Genesis LED EG1 Series strobes are UL 1971-listed for use indoors as wall-mounted public-mode notification appliances for the hearing impaired. Prevailing codes require strobes to be used where ambient noise conditions exceed 105 dBA (87 dBA in Canada), where occupants use hearing protection, and in areas of public accommodation as defined in the *Americans with Disabilities Act*.

Synchronization is important in order to avoid epileptic sensitivity. All Genesis LED strobes exceed UL synchronization requirements (within 10 milliseconds over a two-hour period) when used with a synchronization source. See the specifications table for a list of compatible sources.

Horns

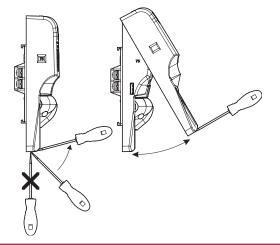
Genesis LED horn output reaches as high as 92 dBA and features an improved audio frequency range compared with other Genesis LED horns. This results in excellent sound penetration through walls and a clear warning of danger. They can also be set for high or low dBA output. This setting reduces horn output by about 6 dBA. Models may be ceiling-mounted or wall-mounted and may be configured for either coded or non-coded notification appliance circuits.

The suggested sound pressure level for each signaling zone used with alarm signals is at least 15 dBA above the average ambient sound level, or 5 dBA above the maximum sound level having a duration of at least 60 seconds, whichever is greater. These values are measured at five feet (1.5 m) above the floor. The average ambient sound level is A-weighted, fast response sound pressure measured over a 24-hour period.

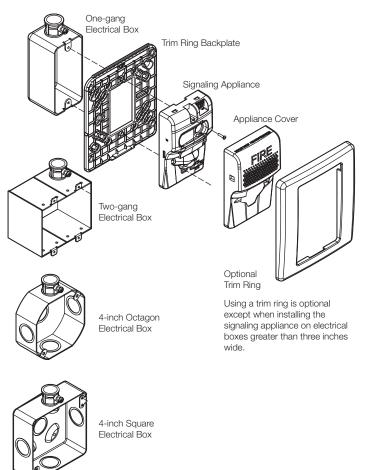
Doubling the distance from the signal to the ear will theoretically result in a 6 dBA reduction of the received sound pressure level. The actual effect depends on the acoustic properties of materials in the space. A 3 dBA difference represents a barely noticeable change in volume.

Installation

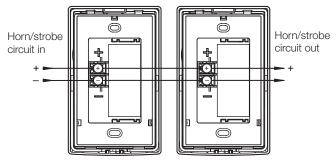
All Genesis LED devices come with mounting screws for easy installation. The tab at the bottom of the device unlocks the cover to reveal the mounting holes. The shallow depth of Genesis LED devices leaves ample room behind them for extra wiring. Once installed with the cover in place, no mounting screws are visible.



Genesis LED EG1 Series horns and strobes mount to any standard one-gang surface or flush electrical box. Matching optional EG1T trim rings are available to cover oversized openings and can accommodate one-gang or four-inch square boxes. Optional color matched single-gang surface boxes are also available.



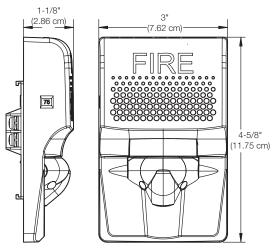
Wiring



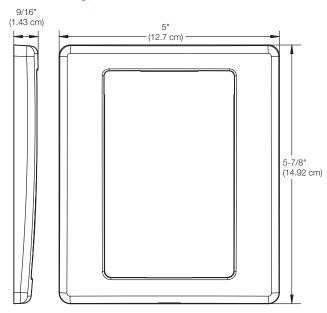
Signal polarity shown in the active condition.

Dimensions

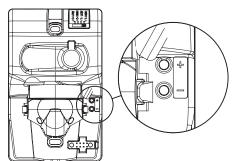
EG1 Notification Appliances



EG1T Trim Ring



Diagnostics



Test points indicated above are used to validate the Notification Appliance Circuit and verify device function.

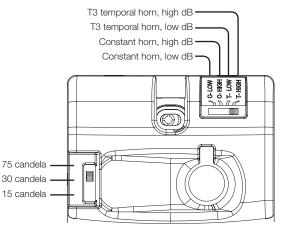
Field Configuration

Temporal horn and horn-strobe models are factory set to sound in a three-pulse temporal pattern. By sliding the tone selector switch, units may be configured for constant horn output that can be coded at precise intervals by KIDDE control panels and control modules.

Note: Temporal 3 coding is the required output for fire notification devices per NFPA 72. Any device coding other than temporal 3 is at the discretion and approval of the local authority having jurisdiction (AHJ).

Horns and horn-strobes are factory set for high dB output. Low dB output may be selected by sliding the tone selector switch. This reduces the output by about 6 dBA.

Genesis LED clear strobes and horn-strobes may be set for 15, 30, or 75 candela output. The output setting is changed by simply removing the cover and sliding the candela switch to the desired setting. The device does not have to be removed from the wall to change the output setting. The setting remains visible through a small window on the left-hand side of the device after the cover is closed.



Operating current

Horns			Strobes			
Sound setting	16 to 33 VDC	16 to 33 VFWR	Strobe setting	16 to 33 VDC	16 to 33 VFWR	
C-Low T-Low	13 mA	15 mA	15, 30, 75	24 mA	32 mA	
C-High T-High	23 mA	29 mA				

Horn-Strobes

Strobe setting	Sound setting	16 to 33 VDC	16 to 33 VFWR
15 00 75	C-Low, T-Low	35 mA	43 mA
15, 30, 75	C-High, T-High	45 mA	55 mA

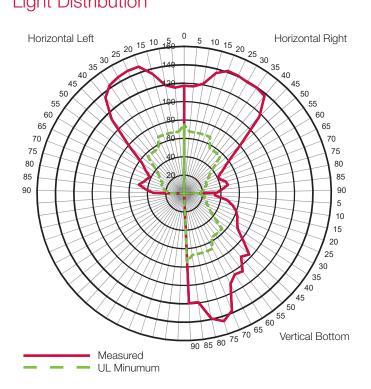
Sound Output

Sound setting	Reverberant (UL 464)	Anechoic (CAN/ULC S525)
C-Low T-Low	80 dBA	86 dBA
C-High T-High	85 dBA	92 dBA

Sound pattern (ULC)

Axis	Angle	Change in output		
Horizontal	45° and 115°	-3 dBA		
Horizontai	5° and 130°	-6 dBA		
Vertical	65° and 135°	-3 dBA		
ventical	45° and 140°	-6 dBA		

Light Distribution



Specifications

Operating voltage	16 to 33 VDC, 16 to 33 VFWR
Horn signal type	Constant or T3 temporal
Light output	15, 30, or 75 candela
Strobe flash rate	1 fps (flash per second) approx.
	20Ω max. between any two devices.
Synchronization	(To determine allowed wire resistance, refer to these specifications,
	and the specifications for the synchronized signal source.)
Synchronization on trace	KIDDE CC Series Signal Modules, Booster and Auxiliary Power Supplies,
Synchronization sources	and Intelligent and Conventional Control Panels
Wire size	12 to 18 AWG (0.75 to 2.50 mm ²)
Dimensions (W×H×D)	3 × 4-5/8 × 1-1/8 in. (7.62 × 11.75 × 2.86 cm)
Strobe-to-box center offset	-0.71 inches (-1.8 cm)
Compatible electrical boxes [1]	1-gang, 2-gang, 4-inch octagon, 4-inch square
Trim rings	EG1TR, EG1TW - Dimensions 5 x 5-7/8 x 9/16 in. (12.7 x 14.92 x 1.43 cm)
Agapar Liatinga	FCC, ICC, UL1971, UL1638, UL464, CSFM
Agency Listings	(All models comply with ADA code of federal regulation Chapter 28 Part 36 final rule)
Operating environment	
Temperature	32 to 122°F (0 to 50°C)
Relative humidity	0 to 93% noncondensing

[1] Electrical boxes must be at least 1-1/2 in. (3.81 cm) deep. Electrical boxes greater than three inches wide require a trim ring.

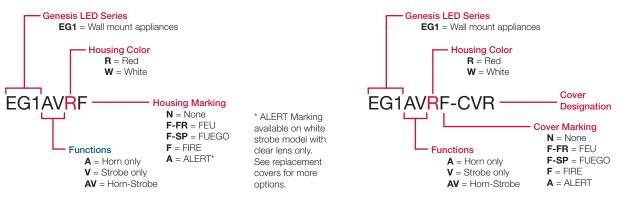
Ordering Information

Notification Ap	pliances	Color	Marking	Replacement A	ppliance Covers	Color	Mark
	EG1ARF	Red	FIRE		EG1ARN-CVR	Red	Nor
	EG1ARN	Red	None	00000000000	EG1AWA-CVR	White	ALEI
Horns	EG1AWF	White	FIRE	Horn	EG1AWN-CVR	White	Non
Selectable High/low dB	EG1AWN	White	None	Covers			
					EG1VRN-CVR	Red	Non
	EG1VRF	Red	FIRE		EG1VWA-CVR	White	ALEF
7105	EG1VRN	Red	None	Strobe) / //=:+=	Niere
Strobes Selectable	EG1VWF	White	FIRE	Covers	EG1VWN-CVR	White	Non
15, 30, 75 cd	EG1VWN	White	None		EG1AVRN-CVR	Red	None
	EG1AVRF	Red	FIRE		EG1AVWA-CVR	White	ALEF
1	EG1AVRN	Red	None	Horn-strobe Covers	EG1AVWN-CVR	White	Non
Horn-strobes Selectable	EG1AVWF	White	FIRE				
15, 30, 75 cd, High/low dB	EG1AVWN	White	None				

Accessories



Model Number Syntax, Appliances



Model Number Syntax, Replacement Covers



Technology that saves lives

Contact us...

Email: *kidde.fire@fs.utc.com* Web: *kidde.com/engineeredsystems*

1016 Corporate Park Drive Mebane, NC 27302

Kidde is a registered mark in the United States and other countries.

 $\ensuremath{\textcircled{}^{\circ}}$ 2019 Walter Kidde Portable Equipment. All rights reserved.

04/25/19