

AOP-550/AOP-555

INSTALLATION AND OPERATING INSTRUCTIONS



AOP-550 Ceiling Mount (Flush) AOP-555 Ceiling Mount (Surface)

DESCRIPTION

Louroe Model AOP-550/555 are ceiling mount speakerphones designed to provide 2-way audio (listen/talkback) with various modes of audio/video transmission systems such as:

DVR's IP Network Cameras PC Soundcards Video Servers

R

The AOP-550/555 provide line level audio input and output. It has amplifier that drives the built-in 4" speaker.

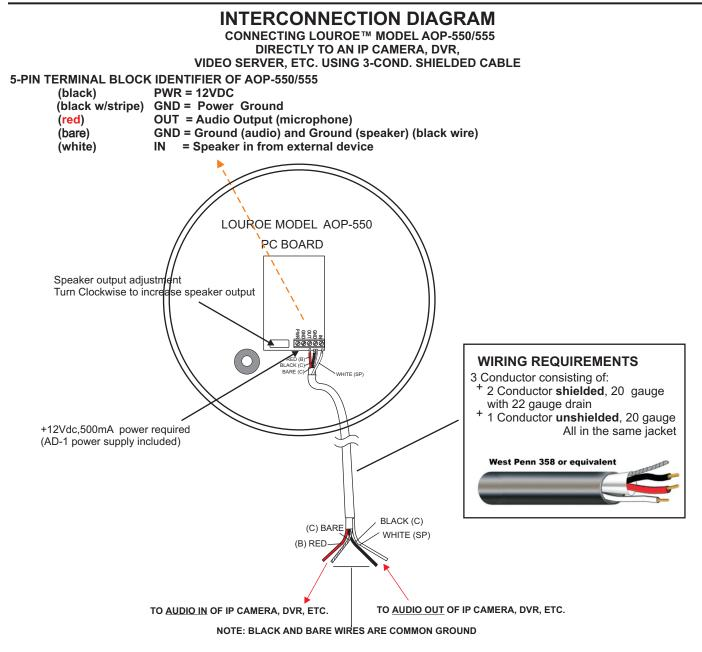
The gain of the microphone is factory adjusted. The gain of the audio output can be adjusted using the potentiometer on the PCB on the rear of the unit, the adjustment should be done in small increments. To adjust the audio output of the speaker, rotate the blue potentiometer clockwise (increase) or counterclockwise (decrease) slowly until the desired loudness is attained.

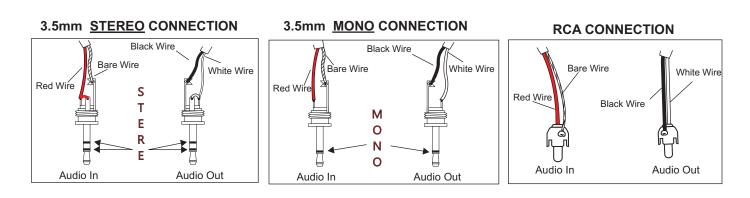
It is recommended to use the device in half duplex mode, however the unit has a built-in echocancellation system for when the device is configured for use in full duplex mode such that if the device recognizes that the audio output is beyond a set internal level, the incorporated microphone will be muted till the audio level falls.

<u>The use of headphones or earphones is strongly recommended on the audio</u> <u>monitoring/receiving system to avoid acoustic feedback, this is essential on monitoring</u> <u>systems that do not have echo-cancellation functionality.</u>

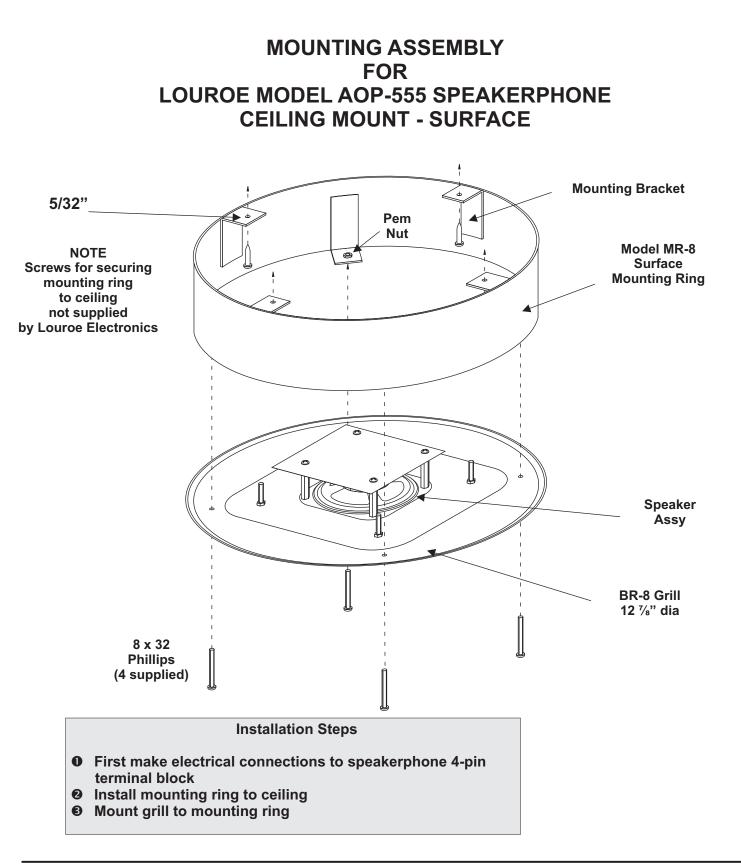
LOUROE ELECTRONICS 6955 VALJEAN AVENUE, VAN NUYS, CA 91406 TEL (818) 994-6498 FAX (818)994-6458 website: www.louroe.com e-mail: sales@louroe.com

INSTALLATION AND OPERATING INSTRUCTIONS

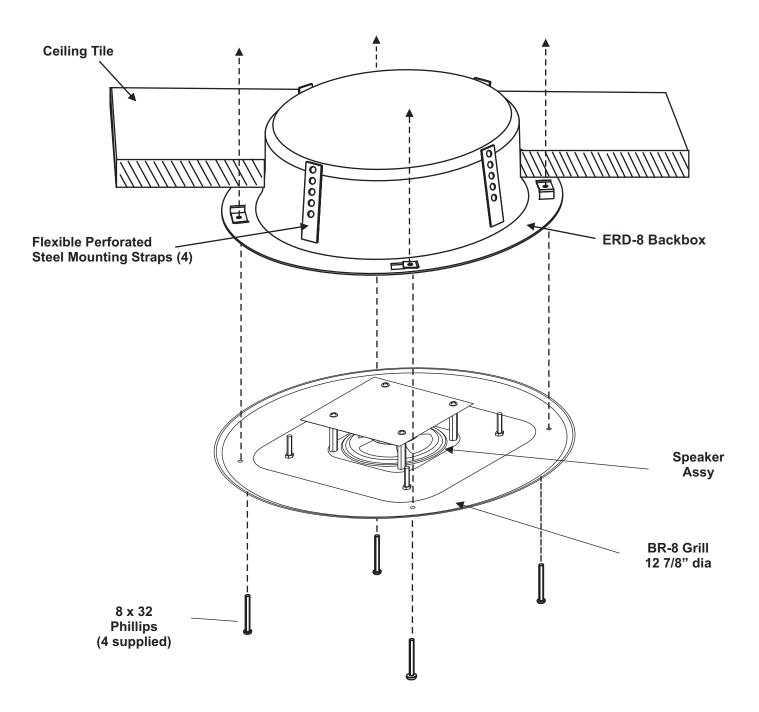




LOUROE ELECTRONICS[®] 6955 VALJEAN AVENUE, VAN NUYS, CA 91406 TEL (818) 994-6498 FAX (818)994-6458 website: www.louroe.com e-mail: sales@louroe.com







LOUROE ELECTRONICS[®] 6955 VALJEAN AVENUE, VAN NUYS, CA 91406 TEL (818) 994-6498 FAX (818)994-6458 website: www.louroe.com e-mail: sales@louroe.com

NOTES

SPECIFICATIONS (Microphone)

Туре	Electret Condenser
 Audio output 	Line level (0 dB @ 600) unbalanced
Microphone element sensitivity	-45 dB
Frequency response	40 Hz - 15 kHz
Audio Input Impedance	600

SPECIFICATIONS (Speaker)

Speaker power output	1W
Speaker impedance	8
Speaker magnet	Neodymium
Speaker size	2"
Current Drain	200mA
Supply Voltage	12Vdc
Dimensions	6.5" H x 4.8" W x 1.9" D
Weight	1lb 7 oz
Shipping Weight	3 lbs

Listed product - this product must be installed with a listed LPS or Class 2 power supply.

I	
	IMPORTANT NOTICE
	When this equipment is used as part of an audio
	monitoring system, the law requires that the public be
	given notice of AUDIO MONITORING ON THE
	PREMISES. A decal notice is included with each
	microphone shipped.
	MONITORING
	On These Premises
	LUROE LACETRONICE
	Federal Law References:
	Federal Regulations, US Code, Title 18. Crime and
	Criminal Procedure, Sec 2510.
1	

WARRANTY

LOUROE ELECTRONICS® warrants that at the time of shipment products manufactured by LOUROE ELECTRONICS® to be free of defects in Should a defect appear within one year (24 months) from date of shipment, LOUROE ELECTRONICS® will, at its sole discretion, repair or replace the defective equipment. This equipment shall not be accepted for repair or return without prior notification by LOUROE ELECTRONICS®.

This warranty does not extend to any Louroe product that has been subjected to improper or incorrect installation, misuse, accident, or in violation of installation instructions provided by LOUROE ELECTRONICS®.

Returned shipments to LOUROE ELECTRONICS® shall be at customer's expense. LOUROE ELECTRONICS® will return the equipment prepaid via best way.

LOUROE ELECTRONICS® 6955 VALJEAN AVENUE, VAN NUYS, CA 91406 TEL (818) 994-6498 FAX (818)994-6458 e-mail: sales@louroe.com website: www.louroe.com

MANUFACTURED IN THE

