FEATURES

1 CENTRIS™ FINGERTIP TILT Select the perfect tension for your screen's center

Select the perfect tension for your screen's center of gravity to achieve smooth fingertip tilt. Screen angle stays set until you decide to re-adjust.

POST-INSTALLATION HEIGHT ADJUSTMENT Adjust height up to 1" (25 mm) after mount is installed for ultimate flexibility.

3 CLICKCONNECT™ TECHNOLOGY PATENT-PENDING

An audible click confirms flat panels are locked in place. Easy to connect/disconnect - no tools needed! Protect display by adding a padlock.

4 EXTENDS UP TO 25"

Extends over 25" (635 mm) for viewing from any angle!s

5 CABLETRAC™ SYSTEM

Channeled cable management provides quick and easy routing of cables.

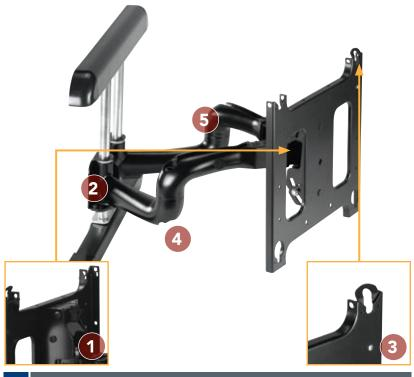
SPECIFICATIONS

Extension	25" (635 mm)
Tilt*/Roll	+5°, -17°/ ±2.5°
Height Adjustment	1" (25 mm)
Dimensions** (HxWxD)	22.04" x 27.06" x 3.25" (560 x 687 x 83 mm)
Color	Black, Silver
Weight Capacity	200 lbs (90.7 kg)

^{*} The range of adjustment will vary with different size screens

^{**} Dimensions don't include interface bracket





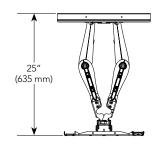
WHAT YOU NEED TO KNOW

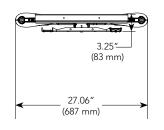
ORDERING OPTIONS

Available in custom and universal.

- PNRU = Universal 42 63"
- PNR-XXXX = Custom (see MountFinder at www.chiefmfg.com)

TECHNICAL DRAWINGS





RECOMMENDED ACCESSORIES



PACCC1 Center Channel
Speaker Adapter



PACLR1 Left/Right Speaker Adapter

For a complete list of flat panel mount accessories see page 69.



