
Weatherproof appliances, Version 2











Description

Weatherproof

Designed for life safety, performance and reliability, the Wheelock weatherpoof notification appliances nclude:

Appliances	Series
Strobes	RSSWP
Horn strobes	ASWP
Horn	AH-24WP, AH-12WP
Multitone horn strobes	MTWP
Multitone horns	MT
Speaker strobes	ET70WP
Speakers	ET-1010

All strobe models are UL dual listed—meeting both UL1638 and UL1971 requirements. As dual listed appliances, these weatherproof strobes, horn strobes and speaker strobes are listed for outdoor applications under UL 1638 as well as under UL 1971, the Standard for Safety Signaling Devices for Hearing Impaired. With an extended temperature range of -40°F to 150°F (-40°C to 66°C), Wheelock weatherproof appliances meet or exceed UL outdoor test requirements for rain, humidity and corrosion resistance while providing multiple strobe intensity options, including the highest strobe ratings available for area coverage per NFPA 72 strobe spacing tables (up to 185 candela for wall mounting and 177 candela for ceiling mounting).

To enable weatherproof mounting, Eaton provides the industry's widest choice of mounting options for surface or unique semi-flush installation. Models are available for surface mounting to Wheelock weatherproof backboxes on walls or ceilings. The optional WP-KIT allows the weatherproof backboxes (IOB, WPBB or WPSBB) to be mounted to a recessed electrical box for concealed conduit installation. For semi-flush installation, the WPA* and WFPA* kits allow a customer to mount the weatherproof appliances to a recessed electrical box without the need for an external weatherproof backbox. See Table 10 on page three of this document for a summarization of these mounting options and the required accessories.

All models may be synchronized using the Wheelock DSM sync modules, Wheelock power supplies or other manufacturers panels incorporating the Wheelock patented sync protocol. The horn output of horn strobes can be independently controlled on 2-wire circuits using the Wheelock patented sync protocol. MTWP horn strobe models are 4-wire appliances; the strobes can be synchronized while the audible can be connected to a coded fire alarm system. MT horns may be synchronized, using the temporal Code 3 horn setting.



Features & benefits

- Weatherproof with extended temperature range of –40°F to 150°F (–40°C to 66°C)*
- Dual listed strobe models (UL 1638 and UL 1971)
- Industry's highest strobe candela options
- Strobes and Code 3 horn synchronize using the Wheelock Sync Modules or panels with built-in Wheelock Patented Sync Protocol
- · Models with field selectable tone, dBA and candela settings
- Wall or ceiling mounting options
- MTWP and ET70WP kits that include the device and IOB backbox are available; See ordering information for specific models
- · Surface or semi-flush mounting (indoor and outdoor)
- IN/OUT wiring termination accepting two #12-18 AWG wires at each terminal

Note: Please read these specifications and associated installation instructions, before using, specifying, or installing this product. Visit Eaton.com/massnotification for current installation instructions.

Approvals & compliances

- Approvals include: UL Standards 1971, 1638, 464 and 1480; ULC, California State Fire Marshal (CSFM); and Factory Mutual (FM) (see agency approvals by model number on pages 4 and 5 of this document)
 - The series RSSWP, ASWP, AH-24WP, MTWP-2475W, and MT-12/24 have UL/ULC approval down to -40°F. The ET-1010 and ET70WP have UL approval down to -40°F.
 - Compliance with the following requirements: NFPA; UFC; FCC, ANSI 117.1; OSHA Part 29, 1910.165; AD

General notes

- Strobes are designed to flash at 1 flash per second minimum over their UL Listed Regulated Voltage Range.
- All candela ratings represent minimum effective Strobe intensity based on UL Standards 1971 and 1638 as indicated in candela ratings table.
- Models are available in red or white. Contact Customer Service for order code and delivery.

Drawings

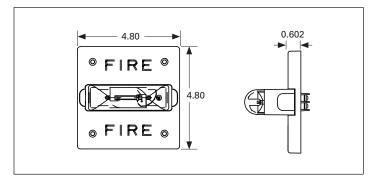


Figure 1. RSSWP front and side views

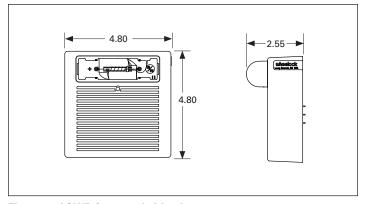


Figure 2. ASWP front and side views

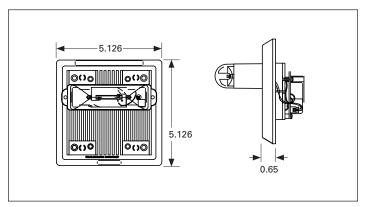


Figure 3. MTWP front and side views

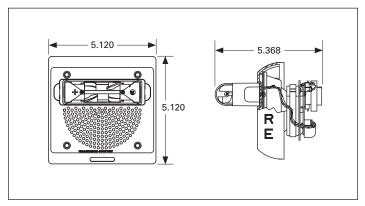


Figure 4. ET70WP front and side views

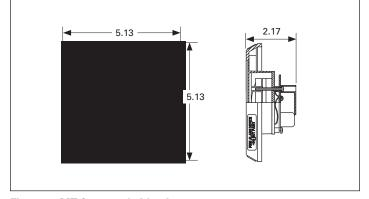


Figure 5. MT front and side views

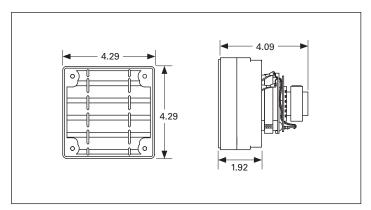


Figure 6. ET-1010 front and side views

Table 1. Maximum RMS current for AH models

	UL Max Current for AH
	24 VDC
High (99) dBA	0.080
Med (95) dBA	0.043
Low (90) dBA	0.021

Table 2. dBA ratings for ET-1010 and ET70WP models

	UL Re	verberant	dBA @ 1	0 ft.				
	Watts							
Model	1/8	1/4	1/2	1	2	4	8	
ET-1010	77	80	83	86	87	92	94	
ET70WP	77	80	83	86	88	91	93	

Table 3. Maximum RMS current and dBA, MT weatherproof models

	MTWP/MT 24 VDC	-	MT 12 VDC	
dBA	ні	STD	н	STD
Horn	0.108	0.044	0.177	0.034
Bell	0.053	0.024	0.095	0.020
March Time	0.104	0.087	0.142	0.034
Code 3 Horn	0.122	0.035	0.200	0.034
Code 3 Tone	0.135	0.035	0.152	0.021
Slow Whoop	0.098	0.037	0.142	0.035
Siren	0.104	0.036	0.152	0.030
Hi/Lo	0.057	0.025	0.114	0.026

UL Reverberant dBA at 10 Feet							
24 VDC HI	STD	12 VDC HI	STD				
92	87	92	87				
86	80	86	80				
89	84	89	84				
88	83	88	83				
85	80	85	80				
90	85	90	85				
89	84	89	84				
86	81	86	81				

Table 4. Strobe and ASWP ratings

Candela ratings				Maximum RMS Current for ASWP			
Strobe Candela	UL 1971	UL 1638 @ 77°F	UL 1638 @ -40°F	Max RMS Current (strobe only)	High	Med	Low
2475W	30 ①	180	115	0.138	0.168	0.155	0.150
2475C	15	180	115	0.138	0.168	0.155	0.150
NACIA/III	135	135	56	0.300	0.355	0.340	0.335
MCWH	185	185	77	0.420	0.480	0.465	0.460
MOCH	115	115	47	0.300	0.355	0.340	0.335
MCCH	177	177	73	0.420	0.480	0.465	0.460
24185	185	185	77	0.420			
24177	177	177	73	0.420			

① Wall mount rating only

Wall mount models

Table 5. Specification and ordering information

					Agency	Approvals		
Model Number		Finish	Kit	Order Code	UL	ULC	CSFM	FM
Strobe RSSWP-2475W-FR RSSWP-2475W-FW RSSWP-24MCWH-FR RSSWP-24MCWH-FW	°FIRE°	Red White Red White		9013 3034 5161 5165	X X X	X X X	X X X	X X - -
Audible strobe ASWP-2475W-FR ASWP-24MCWH-FR ASWP-24MCWH-FW		Red Red White		9012 5137 5140	X X X	X X X	X X X	X - -
Multitone strobe MTWP-2475W-FR MTWP-2475W-FW MTWP-24MCWH-FR MTWP-24MCWH-FW MTWP-2475W-FR KIT MTWP-2475W-FW KIT MTWP-2475W-NW KIT		Red White Red White Red White White	Includes IOB-R backbox Includes IOB-W backbox Includes IOB-W backbox	8420 3112 5132 5134 9082 9083 9084	X X X X X	X X X X X	X X X X X	X X - - X X
Speaker strobe ET70WP-2475W-FR ET70WP-2475W-FW ET70WP-2475W-ALR ET70WP-2475W-ALW ET70WP-24185W-FR ET70WP-24185W-FW ET70WP-2475W-FR KIT ET70WP-2475W-FW KIT ET70WP-24135W-NW ET70WP-24135W-FR ET70WP-24135W-FW ET70WP-24135W-FW		Red White Red White Red White White White Red White White	Includes IOB-R backbox Includes IOB-W backbox	9077 3179 4480 4481 4885 4891 9078 9079 11111 4872 4875 6407	X X X X X X X X X	- - - - - - - - -	X X X X X X X X X	X X X X X X X X X

Ceiling mount models

Table 6. Specification and ordering information

					Agency	Approvals			
Model Number		Finish	Kit	Order Code	UL	ULC	CSFM	FM	
Strobe						'			
RSSWP-2475C-FR		Red		4338	Χ	Χ	Χ	Χ	
RSSWP-2475C-FW		White		4446	Χ	X	X	X	
RSSWP-24MCCH-FR	FIRE	Red		5167	Χ	X	X	_	
RSSWP-24MCCH-FW		White		5187	X	X	X	-	
Audible strobe							,	<u> </u>	
ASWP-2475C-FR	FIRE	Red		4251	Χ	Χ	Χ	Χ	
ASWP-2475C-FW	- WARREN IN E	White		4502	Χ	Χ	Χ	Χ	
ASWP-24MCCH-FR		Red		5149	Χ	Χ	Χ	_	
ASWP-24MCCH-FW		White		5157	Χ	Χ	Χ	-	
Multitone strobe		-							
MTWP-2475C-FR	DESIGNATION OF THE PARTY OF THE	Red		4457	Χ	Χ	Χ	Χ	
MTWP-2475C-FW	1 FIDE	White		4458	Χ	Χ	Χ	Χ	
MTWP-24MCCH-FR	FIRE	Red		5102	Χ	Χ	Χ	_	
MTWP-24MCCH-FW		White		5122	Χ	Χ	Χ	-	
Speaker strobe									
ET70WP-2475C-FR		Red		4452	Χ	_	Χ	Χ	
ET70WP-2475C-FW		White		4454	Χ	_	Χ	Χ	
ET70WP-24177C-FR		Red		4845	Χ	_	Χ	Χ	
ET70WP-24177C-FW		White		4859	X	_	X	X	
ET70WP-2475C-FR KIT ET70WP-2475C-FW KIT		Red White	Includes IOB-R backbox Includes IOB-W backbox	9080 9081	X X	_	X X	X	
ET70WP-2475C-FW KIT ET70WP-24115C-FR		Red	includes IOB-VV backbox	4550	X	_	X	X X	
ET70WP-24115C-FW		White		4732	X	_	X	X	
ET70WP-24115C-NW		White		3552	Χ	_	Χ	Χ	

Wall or ceiling mount models

Table 7. Specification and ordering information

				Agency Approvals				
Model Number		Finish	Order Code	UL	ULC	CSFM	FM	
Audible AH-24WP-R		Red	7416	X	X	X	X	
Horn MT-12/24-R MT-12/24-W		Red White	5023 5024	X X	X X	X X	X	
Speaker ET-1010-R ET-1010-W		Red White	3135 3137	X X	Available Available	X X	X X	

Mounting accessories

Table 8. Ordering information

Model Number	Finish	Order Code
Backboxes IOB-R ① IOB-W ①	Red White	5046 5047
WPSBB-R ① WPSBB-W ①	Red White	9751 3033
WPBB-R ① WPBB-W ①	Red White	9014 4692
WBB-R WBB-W	Red White	2959 2960

① IOB, WPSBB and WPBB models include weep holes and plug in the event that moisture may have entered the appliance.

Model Number	Finish	Order Code
Gasket kit WP-KIT	N/A	4486
Flush plates WFPA-R WFPA-W	Red White	4698 4701
WFP-R WFP-W	Red White	4696 4697

Table 9. Mounting options

	Surface M	Surface Mount			
Mounting Options	Exposed Conduit	Concealed Conduit			
RSSWP Strobes	WPSBB	WPSBB + WP-KIT	WFP		
ET70WP Speaker Strobes	IOB	IOB + WP-KIT	WFP		
ASWP Horn Strobes	WPBB	WPBB + WP-KIT	WFPA		
AHWP Horns	WBB		WFP		
ET-1010 Speakers	WBB		WFP		
MTWP Multitone Strobes	IOB	IOB + WP-KIT	WFP		
Multitone	IOB	IOB + WP-KIT	WFP		

Note: Refer to Data Sheet TD450028EN for mounting options

Architects and engineers specifications

Genera

Weatherproof notification appliances shall be UL listed for outdoor use. Weatherproof strobe appliances shall be listed under UL Standard 1638 (Standard for Visual Signaling Appliances) for Indoor/Outdoor use and UL Standard 1971 (Standard for Safety Signaling Devices for Hearing Impaired). The appliances shall be available for optional wall mounting or ceiling mounting to weatherproof backboxes using either exposed conduit, concealed conduit, or semi-flush mounting to a recessed electrical box in walls or ceilings using Wheelock mounting accessories.

Weatherproof Strobes and Audibles

Weatherproof strobe appliances shall be Wheelock RSSWP models or approved equals. The weatherproof strobes shall produce a minimum flash rate of 60 flashes per minute over the UL Regulated Voltage Range of 16 to 33 VDC and shall incorporate a Xenon flashtube. The weatherproof strobes shall be available with UL 1971 candela ratings up to 185 cd for wall mounting and 177 cd for ceiling mounting. UL 1638 candela ratings up to 180 cd at 77°F shall be available. The strobes shall operate over an extended temperature range of –40°F to 150°F (–40°C to 66°C) and be listed for maximum humidity of 95% RH. Strobe inputs shall be polarized for compatibility with standard reverse polarity supervision of circuit wiring by a Fire Alarm Control Panel (FACP).

Weatherproof audibles shall be Wheelock AH models or approved equals, and the weatherproof audible/strobe combinations shall be Wheelock ASWP models or approved equals. The weatherproof horns and multitone audibles shall be listed for Indoor/Outdoor use under UL Standard 464. The horns shall be able to produce a continuous output or a temporal code-3 output that can be synchronized. The horns shall have at least 3 sound level settings. Horn/strobe combinations shall be able to be synchronized on a single NAC.

Multitone audibles shall Wheelock MT models or approved equals. The multitone horns shall be able to produce 8 distinct tones selectable by dip switch and shall have at least 2 sound level settings. Multitone audible/strobe combinations shall have independent inputs for the audible and strobe. The strobes and Code 3 horns shall be able to be synchronized. The audibles shall be able to be coded when operated on a separate NAC.

ASWP audibles and strobes shall be able to be synchronized on a 2-wire circuit with the ability to silence the audible if required. The strobes on MT multitone audible/strobe appliances shall be able to be synchronized and shall be able to be operated on a separate circuit from the audibles while the audible circuit is connected to a coded or continuous NAC. When set to Code 3 Horn, the MT multitone audibles shall be able to be synchronized.

Weatherproof Speakers and Speaker/Strobes

Weatherproof speakers shall be Wheelock ET-1010 models or approved equals, and speaker strobes shall be ET70WP or approved equals. Weatherproof speakers and speaker strobes shall be UL listed for indoor/outdoor use under UL Standard 1480. All speakers shall provide field selectable taps for 1/8W to 8W operation for either 25 VRMS or 70 VRMS audio systems and shall incorporate a sealed back construction for extra protection and improved audibility. Speakers shall be listed to produce up to 94 dBA and shall incorporate a vandal resistant grille design. Speaker strobes shall be available for surface or semi-flush mounting to walls or ceilings and shall be listed to produce up to 93 dBA.

Sync Modules

When synchronization of strobes or temporal code-3 audibles is required, the appliances shall be compatible with the Wheelock DSM sync modules, Wheelock power supplies or other manufacturers panels with built-in Wheelock patented sync protocol. The strobes and audibles shall not drift out of synchronization at any time during operation.

Weatherproof Mounting Accessories

Weatherproof mounting options shall include surface mounting or semi-flush mounting to walls or ceilings. Surface mounted appliances shall mount to Wheelock IOB, WBB, WPBB or WPSBB weatherproof backboxes using either exposed conduit or concealed conduit. For concealed conduit the weatherproof backbox shall be mounted to a recessed electrical box with Wheelock's WP-KIT to provide a weatherproof seal for the electrical box. Semi-flush mounted appliances shall mount to a recessed electrical box using Wheelock WFP or WFPA flush plates to provide a weatherproof seal between the electrical box and the appliance.



WE ENCOURAGE AND SUPPORT NICET CERTIFICATION 3-YEAR WARRANTY

Eaton

1000 Eaton Boulevard Cleveland, OH 44122 United States Eaton.com

Eaton

Life safety & mass notification solutions 273 Branchport Ave. Long Branch, NJ 07740 Eaton.com/Lifesafetynotification

© 2020 Eaton All Rights Reserved Printed in USA Publication No. TD450112EN September 2020

