# HES® 7000 Electric Strike

Works with cylindrical latchbolts up to 5/8" throw and rim exit devices up to a 3/4" throw

Also available in a Complete One

### The dual, preload solution for cylindrical latchbolts and rim exit devices.

The HES 7000 Series Electric Strike offers two solutions to address preloaded doors. The in-frame adjustable feature allows the installer to easily adjust the electric strike opening to accommodate the horizontal position of the latchbolt after installation.

The preload release function allows the electric strike to operate smoothly throughout the year under varying loads on the door caused by air conditioning pressure, changes in the weather, warped doors or doors with weather stripping that may often bind standard electric strikes. This unit accommodates cylindrical latchbolts up to 5/8" throw and rim exit latchbolts up to 3/4" throw.

#### **Features**

#### Standard Features

- Stainless steel construction
- Tamper resistant
- Static strength 1,500 lbs (791 and 792 options)
- Dynamic strength 70 ft-lbs (791 and 792 options)
- Static strength 1,000 lbs (783S, 786S, and 789S options)
- Dynamic strength 50 ft-lbs (783S, 786S, and 789S options)
- Endurance 1 million cycles
- Field selectable fail safe/fail secure
- Accommodates preload (up to 15 lbs: fail secure only)
- Horizontal adjustment
- Non-handed
- Internally mounted solenoid
- Strike body depth 1-11/16" [42.9mm]
- Plug-in connector
- Trim enhancer (791 and 792 options)
- Pocket adapter (786S and 789S options)
- SecuriCare five-year, no-fault, no questions asked warranty (Addition of HES SMART Pac® III extends the warranty to 10 years)

#### **Optional Features**

LBM Latchbolt monitor

#### Accessories

- **7000-SMB** Surface mounting box (783S and 789S options)
- **7000-104** Lip extension trim adapter
- 7000-105 Trim enhancer (goof plate)
- 7000-106 Keeper pocket adapter
- 7000-107 Full keeper shim pack
- **7000-108** 1/8" [3.2mm] spacer plate (783S and 789S options, black finish only)
- 7000-110 Replacement strike plate (791 and 792 option)
- 150 Strike latch guard
- **HESCUT-MTK** Metal template kit
- 2001M Plug-in bridge rectifier
- **2004M** ElectroLynx® adapter
- 2005M3 SMART Pac® III
- **2006M** Plug-in buzzer
- 791-XXX, 792-XXX Available in all finishes
- 783S-XXX, 786S-XXX, 789S-XXX Available in 630, 613E

















### **Specifications**

#### Certifications

- ANSI/BHMA A156.31, Grade 1 (791 & 792 options)
- ANSI/BHMA A156.31, Grade 2 (783S, 786S & 789S options)
- UL 1034 burglary-resistant listed
- UL 294 listed

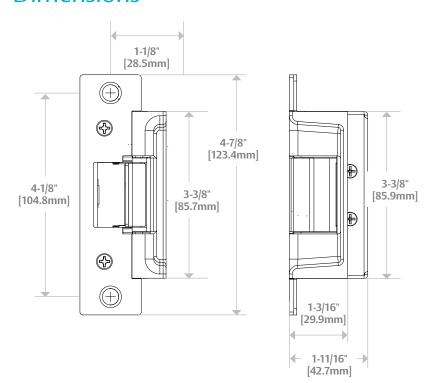
#### **Frame Application**

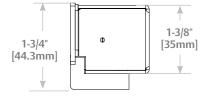
- Metal
- Wood
- Aluminum

#### **Electrical (DC Continuous Duty)**

- Dual voltage 12/24 VDC
- 450 mA at 12 VDC/250 mA at 24 VDC

### Dimensions





### How to Order

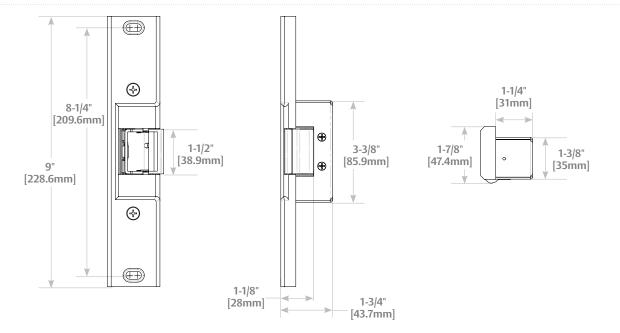
	SERIES	MODEL	FINISH	OPTION (S)
	7000	_	<b>- 630</b>	– LBM
7000	Universal Electric Strike; Faceplates ordered separately	C* Complete Electric Strike; includes the 791 and 792 faceplates	<b>630</b> Satin Stainless Steel	LBM Latchbolt Monitor

\*Complete Pacs are only available in the 630 finish

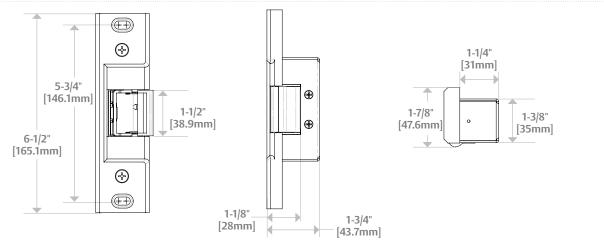
NOTE: Electric strike compatibility is determined at time of electric strike product release. ASSA ABLOY is not responsible for incompatibility of products that have changed in design or craftsmanship by their respective manufacturers. When compatibility is a concern, contact Customer Support for application assistance.

# HES 7000 Series Rim Exit Device Options

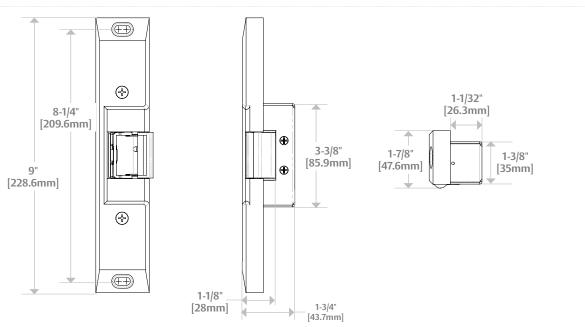
#### **7835** Option



#### 786S Option



#### **7895** Option



# HES 7000 Series Faceplate Options

OPERATION	After releasing the latchbolt, the keeper returns to the locked p	oosition.
4-7/8" × 1-1/4" [123.8mm x 31.75mm]	791 Option  For use with: Cylindrical locksets up to 5/8" [15.9mm] throw  ANSI/BHMA Numbers: E09321, E09322, E09323	1 Grade 1
7-15/16" × 1-7/16" [201.6mm × 36.5mm]	792 Option  For use with: Cylindrical locksets up to 5/8" [15.9mm] throw  ANSI/BHMA Numbers: E09321, E09322, E09323	1 Grade 1
OPERATION	After releasing Pullman latch, the keeper returns to the locked	position.
9"×1-3/4"×11/16" [228.6mm×44.5mm ×17.5mm]	783S Option  For use with: Rim exit devices in metal jambs with up to a 3/4" [19mm] Pullman latch  Compatible locksets: American Device, Arrow,  Dor-O-Matic, Monarch, Precision, Sargent, Von Duprin, Yale  ANSI/BHMA Numbers: E09311, E09312, E09313	Crade 2
6-1/2"×1-3/4"×1/2" [165.1mm×44.5mm ×12.7mm]	786S Option  For use with: Rim exit devices in aluminum jambs and surface mounted vertical rod exit devices with up to a 3/4" [19mm] Pullman latch. Includes keeper pocket adapter.  Compatible locksets: American Device, Arrow, Dor-O-Matic, Jackson, Monarch, Precision, Sargent, Von Duprin, Yale  ANSI/BHMA Numbers: E09311, E09312, E09313	Crade 2
9"×1-3/4"×1/2" [228.6mm×44.5mm ×12.7mm]	789S Option  For use with: Rim exit devices in aluminum jambs with up to a 3/4" [19mm] Pullman latch. Includes keeper pocket adapter.  Compatible locksets: American Device, Arrow, Dor-O-Matic, Jackson, Monarch, Precision, Sargent, Von Duprin, Yale  ANSI/BHMA Numbers: E09311, E09312, E09313	2 Grade 2

<sup>&</sup>quot;For use with" information is offered as a recommendation only. Reference should be made to the lockset manufacturer for proper installation instructions necessary to meet compatibility requirements.