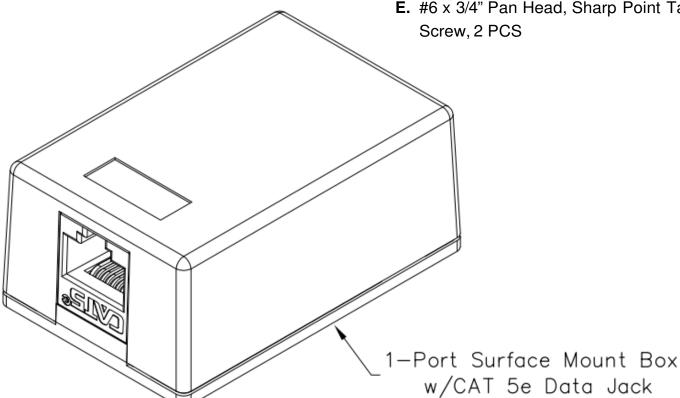
1 Port Surface Mount Box With 8P8C CAT 5e EZ Jack

Package Includes:

- A. Surface Mount Box Cover, 1 PC
- B. Surface Mount Box Base, 1 PC
- C. 8P8C Cat 5e Jack, 1 PC
- **D.** Double Sided Adhesive Strip, 1 PC
- E. #6 x 3/4" Pan Head, Sharp Point Tapping Screw, 2 PCS



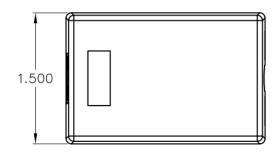
Features and Benefits

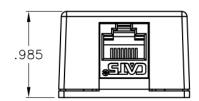
- Provides a clean modular surface mount outlet solution of voice, data, and other communication needs to the work area for commercial or residential applications
- · Multiple mounting options including adhesive backing and screws
- · Recessed area for ID label
- Rugged and durable construction
- Available in ivory and white
- Country Of Origin: Taiwan
- TAA Compliant

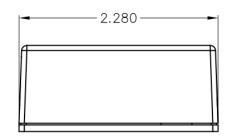
Part No: IC625S5100

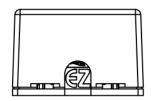
Rev: A Page 1 of 2 888-ASK-4ICC icc.com csr@icc.com











NOTE: UNLESS OTHERWISE SPECIFIED

- 1. MATERIAL:
 - A. SURFACE MOUNT BOX: ABS, UL 94V-0
 - B. CAT 5E MODULE: HIGH IMPACT, FLAME RETARDANT PLASTIC, UL 94V-0
- 2. COLOR: XX: IV-IVORY, WH-WHITE
- 3. CAT 5E MODULE:
 - A. ELECTRICAL:
 - i. CURRENT RATING: 1.5 AMPS
 - ii. INSULATION RESISTANCE: 500 MOHMS MIN
 - iii. CONTACT RESISTANCE: 20 MOHMS MAX
 - iv. DC RESISTANCE: 0.1 OHM MAX
 - v. TRANSMISSION PERFORMANCE EXCEEDS CATEGORY 5E CONNECTING HARDWARE REQUIREMENTS SPECIFIED IN TIA/EIA-568-B.2 WHEN USED WITH COMPATIBLE HORIZONTAL CABLE
 - B. MECHANICAL:
 - i. PLUG INSERTION LIFE: 750 CYCLES MIN
 - ii. PLUG & JACK CONTACT FORCE: 100 GRAMS MIN USING FCC APPROVED PLUG
 - iii. PLUG RETENTION FORCE: 30 LBS MIN
 - iv. TEMPERATURE: -40° TO 150° F (-40° TO 68° C)
 - C. PHYSICALS:
 - JACK WIRING: 50 MICRO INCHES OF GOLD OVER 100 INCHES OF NICKEL
 - ii. CONNECTOR: INSULATION DISPLACEMENT CONNECTOR (IDC) ACCEPTS

CATEGORY 5e CONNECTING HARDWARE REQUIREMENTS										
FREQUENCY (MHz)	1.0	4.0	8.0	10.0	16.0	20.0	25.0	31.25	62.5	100
NEXT LOSS (db)	65.0	65.0	64.9	63.0	58.9	57.0	55.0	53.1	47.1	43.0
FEXT LOSS (db)	75.1	63.1	57.0	55.1	51.0	49.1	47.1	45.2	39.2	35.1
RETURN LOSS (db)	35.0	35.0	35.0	35.0	35.0	34.0	32.0	30.1	24.1	20.0
INSERTION LOSS(db)	0.10	0.10	0.10	0.10	0.20	0.20	0.20	0.20	0.30	0.40

1 WHITE/ORANGE 3 WHITE/GREEN 5 WHITE/BLUE 4 BLUE

T568B WIRING

2 ORANGE

4 BLUE 6 GREEN 8 BROWN 7 WHITE/BROWN T568A WIRING

2 GREEN

1 WHITE/GREEN

3 WHITE/ORANGE

5 WHITE/BLUE

4 BLUE

6 ORANGE

8 BROWN

7 WHITE/BROWN

Part No: IC625S5100

Rev: A Page 2 of 2 I 888-ASK-4ICC icc.com csr@icc.com

