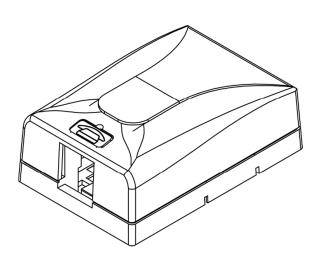
# **1-Port Elite Surface Mount Box**



#### **Package Includes**

- A. Elite Surface Mount Box Cover, 1 Piece.
- B. Elite Surface Mount Box Base, 1 Piece.
- C. (2)/(2) Icon, **1 Pieces**
- D. Double Sided Adhesive Strip, 1 Piece.
- E. #6-32 x 3/4" Pan Head, Sharp Point Tapping Screw, **2 Pieces**.

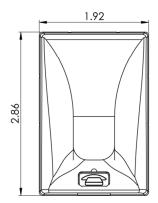
### **Features and Benefits**

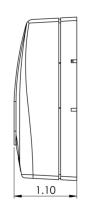
- Provides a clean modular surface mount outlet solution of voice, data, and other communication needs to the work area for commercial or residential applications
- · Multiple mounting options including adhesive backings, screws, and magnets
- Rugged and durable construction
- · Easy system administration with use of enclosed icons
- · Raceway knockouts integrate with raceway systems
- Used with ICRW11 raceway systems
- · Accommodates a wide variety of easy to snap-in modules, providing configuration flexibility
- Accepts all IC107 modules
- Not compatible with USB and HDMI coupler modules due to the size of the USB and HDMI cable connector end
- ANSI/TIA-568-C and UL 1863 compliant
- Country of Origin: Taiwan
- TAA Compliant

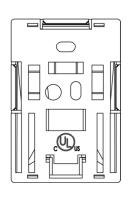
Part No: IC108SB1xx Rev: B Page 1 of 2

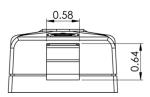


I









#### **Specifications**

- Material: ABS, UL 940V-0
- Surface Finish: Texture
- Color: xx: IV-Ivory, WH-White

## Raceway Knockout Charts



IC108SB1

Part No: IC108SB1xx Rev: B Page 2 of 2

I 888-ASK-4ICC icc.com csr@icc.com I



© Copyright 2017, ICC. This document and the designs, specifications and information contained herein are the property of ICC. Reproduction, modification, alteration or unauthorized use without ICC's approval is strictly prohibited. ICC and the ICC logo are registered trade name and trademark of ICC. All rights reserved.