Carlon® Flex-Plus® Blue Electrical Nonmetallic Tubing (ENT) and Accessories

ENT Tubing

Adapters & Couplings

Mud Box Assemblies


Stub Downs

Outlet and Switch Boxes



















Contents

Carlon® Flex-Plus® Blue Electrical Nonmetallic Tubing (ENT) and Accessories

Flex-Plus® Blue ENT	3
Stub Downs	4
Mud Box Assemblies	5
Mounting Brackets	6
ENT Bridge	6
Transition Adapters	7
Outlet and Switch Boxes - Eccentric Knockouts	8
Outlet Box Divider	8
Quick Connect Adapters & Couplings	9
Schedule 40 Adapters and Couplings	9
21/2" & 4" Mud Boxes and Covers	10
Quick Connect Outlet and Switch Boxes	10
ENT Box with Adapters	11
ENT Box Extenders	11
Round Covers for Octagon Ceiling Boxes	11
Quick Connect 4" Octagon Ceiling Boxes	12
Concrete Sleeves	12
PVC Conduit Cutters	13
Tape	13
Carlon® Cement	13
Concrete Encasement Guidelines	14
Specifications	14
Features	15
Approved Uses	15
Typical Applications	15



Flex-Plus® Blue ENT

is a nonmetallic flexible raceway for use in walls, floors, and non-plenum ceilings. It's lightweight, hand bendable, and free from sharp edges, which reduces installation time and saves money.

See pages 14–15 for technical information.

UL LISTEI

TED LR8: 317 FT-4

E73317

LR83580 FT-4 Rated where

- Options:
 Sizes 1/2" through 2"
- Colors can designate different voltages. Examples:
 - Yellow color for communication circuits and signaling cable
 - Red color for fire alarm circuits
 - ◆ Blue color for power circuits
- Packaging: Coils or Reels

Standard Stock - Reels

	Color	Part No.	Nom. I.D.	Nom. O.D.	Pull Tape	Min. Bend Radius	Reel Size (F x W)	Reel Type (W=Wood)	Reel Length	Reel Wt. (lbs.)	Wt. per 100 ft. (lbs.)
	Blue	12005AK-001	.56	.84	Empty	6"	36" x 24"	W	1500	40	10
17. II	Yellow	1205AKY-001	.56	.84	Empty	6"	36" x 24"	W	1500	40	10
1/2"	Red	1205AKR-001	.56	.84	Empty	6"	36" x 24"	W	1500	40	10
	Blue	* 12005AKC-001	.56	.84	Empty	6"	36" x 24"	W	1500	40	10
	Blue	12007AA-001	.76	1.05	Empty	6"	36" x 24"	W	1000	40	14
3/4"	Yellow	1207AAY-001	.76	1.05	Empty.	6"	36" x 24"	W	1000	40	14
14	Red	1207AAR-001	.76	1.05	Empty	6"	36" x 24"	W	1000	40	14
	Blue	★ 1207AAC-001	.76	1.05	Empty	6"	36" x 24"	W	1000	40	14
	Blue	12008-750	1.00	1.315	Empty	6"	36" x 24"	W	750	40	20
1 11	Yellow	12008Y-750	1.00	1.315	Empty	6"	36" x 24"	W	750	40	20
	Red	12008R-750	1.00	1.315	Empty	6"	36" x 24"	W	750	40	20
	Blue	★ 12008C-750	1.00	1.315	Empty	6"	36" x 24"	W	750	40	20
1 ¹ / ₄ "	Blue	12009-750	1.402	1.66	Empty	7"	48" x 32"	W	750	90	19
11/2"	Blue	12010-750	1.554	1.90	Empty	81/4"	48" x 32"	W	750	90	39
1 1/2	Yellow	12010Y-750	1.554	1.90	Empty	81/4"	48" x 32"	W	750	90	39
- "	Blue	12011-500	2.030	2.375	Empty	91/2"	48" x 32"	W	500	90	32
2"	Red	12011R-500	2.030	2.375	Empty	91/2"	48" x 32"	W	500	90	32
	Yellow	12011Y-500	2.030	2.375	Empty	91/2"	48" x 32"	W	500	90	32

^{*1-1/4&}quot; - 2" available in yellow & red, made to order; consult factory.

Standard Stock - Coils

	Color	Part No.	Nom. I.D.	Nom. O.D.	Pull Tape	Min. Bend Radius	Coil Length (ft.)	Wt. per 100 ft. (lbs.)
	Blue	12005-200	.56	.84	Empty	6"	200	10
1/2"	Yellow	12005Y-200	.56	.84	Empty	6"	200	10
12	Red	12005R-200	.56	.84	Empty	6"	200	10
	Blue	★ 12005C-370	.56	.84	Empty	6"	200	10
	Blue	12007-100	.76	1.05	Empty	6"	100	14
37.11	Yellow	12007Y-100	.76	1.05	Empty	6"	100	14
3/4"	Red	12007R-100	.76	1.05	Empty	6"	100	14
	Blue	★ 12007C-240	.76	1.05	Empty	6"	100	14
	Blue	12008-100	1.00	1.315	Empty	6"	100	22
4 11	Yellow	12008Y-100	1.00	1.315	Empty	6"	100	22
- 1	Red	12008R-100	1.00	1.315	Empty	6"	100	22
	Blue	★ 12008C-160	1.00	1.315	Empty	6"	100	22

Canada Only

10 ft. Lengths

	Color	Part No.	Nom. I.D.	Nom. O.D.	Std. Ctn. Qty.	Std. Ctn. Wt. (lbs.)
1/2"	Blue	12005-UPC	.56	.84	10 ft.	1.02
3/ ₄ "	Blue	12007-UPC	.76	1.05	10 ft.	1.46
1"	Blue	12008-010	1.00	1.315	10 ft.	2.93

NOTE: The solid blue color of ENT conduit is a registered trademark of Carlon.

ENT may show color deterioration in direct sunlight when stored outdoors over an extended period of time. It is suggested that all ENT products not be stored outside. 362.12(9) of the NEC prohibits ENT to be used in areas exposed to direct sunlight.

Canada Only

Stub Downs

Vertical Stub Down



Carlon Vertical Stub Downs are designed to provide a quick, easy connection to a wood deck or transition from slab-to-slab using Carlon's "Quick Connect" snap-in design...simply snap the ENT in place. The integral snaps provide a secure mount – preventing the ENT from pulling out while maintaining the ability for easy removal of the fitting once the deck is removed. All in a concrete tight application. The underside of this fitting provides ample room to attach a Carlon coupling to the ENT to continue the run. Carlon Vertical Stub Downs are manufactured out of a highly engineered thermoplastic material to provide extra strength and durability, and are available in sizes 1/2", 3/4" and 1".

Part. No.	Size	Std. Ctn. Qty.	Std. Ctn. Wt. lbs.
A210D	1/2"	50	3.8
A210E	3/4"	50	3.7
A210F	1"	50	4.8

Patent Pending







Vertical Stub Down Transition Adapter



CARLON NONMETALLIC EXCLUSIVE...Carlon Vertical Stub Down Transition Adapters like our Vertical Stub Downs, provide a means to transition from ENT to another wire management product where code requires other wire management means. The integral snaps provide a secure mount – preventing the ENT from slipping or pulling out, while the deck mount flange has a threaded port allowing connection to other conduit system using a terminal adapter. Carlon Vertical Stub Down Transition Adapters are manufactured out of polycarbonate material to provide extra strength and durability. They're concrete tight, and available in sizes 1/2", 3/4" and 1".

Part. No.	Size	Std. Ctn. Qty.	Std. Ctn. Wt. lbs.
A200D	1/2" Female ENT to NPSC (Female)	50	2.3
A200E	³ /4" Female ENT to NPSC (Female)	50	2.8
A200F	1" Female ENT to NPSC (Female)	50	3.9

Patented U.S. D544,448

45° Stub Down



Carlon 45 Degree Stub Downs are designed to allow a smooth transition from cross deck ENT runs to vertical applications. The integral snaps provide a secure mount – preventing the ENT from slipping or pulling out- but also allow the stub to easily be removed. The underside of this fitting provides ample room to attach a Carlon coupling to the ENT to continue the run. Carlon 45 Degree Stub Downs are manufactured out of a highly engineered thermoplastic material to provide extra strength and durability. They're concrete tight, and available in sizes 1/2", 3/4" and 1".

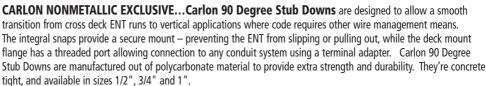
Part. No.	Size	Std. Ctn. Qty.	Std. Ctn. Wt. lbs.
A220D	1/2"	25	1.8
A220E	3/4"	25	2.0
A220F	1"	25	2.6
A220G	1 1/4"	25	2.8
A220H	1 1/2"	25	3.3
A220J	2"	25	4.1

Patent Pending





90° Stub Down Transition Adapter



Part. No.	Size	Std. Ctn. Qty.	Std. Ctn. Wt. lbs.
A230D	1/2" Female ENT to NPSC (Female)	25	2.0
A230E	3/4" Female ENT to NPSC (Female)	25	2.4
A230F	1" Female ENT to NPSC (Female)	25	3.3

Patented U.S. D549.661





Mud Box Assemblies





Carlon Mud Box Assemblies are available in five unique styles...blank, ceiling ring, one-gang, two-gang and 4 square. All Mud Box Assemblies are manufactured out of polycarbonate material to provide extra strength and durability, are concrete tight, and have twelve integral connectors...two-1", six-3/4", and four-1/2". Using our new ENT Reducers, this product will meet ANY jobsite application.



Mud Box Base with Blank Cover

Part. No.	Size	Std. Ctn. Qty.	Std. Ctn. Wt. lbs.
► A863BC	Mud Box w/ Blank Cover	24	12.3

Patented



Mud Box with Ceiling Ring

- Threaded brass inserts for fan (#10-32 screws) and fixture (#8-32 screws) mountings
- Listed for fixture support up to 50 lbs.
- Listed for ceiling fans up to 35 lbs.

Part. No.	Size	Std. Ctn. Qty.	Std. Ctn. Wt. lbs.
► A863CF	Mud Box w/ Ceiling Ring	24	15.5
A863CFG	Mud Box w/ Ceiling Ring & Ground Lug	24	16.1

Patented



Mud Box with One-Gang Ring

Part. No.	Size	Std. Ctn. Qty.	Std. Ctn. Wt. lbs.
► A863S	Mud Box w/ One-Gang Ring	24	16.8
A863SG	Mud Box w/ One-Gang Ring & Ground Lug	24	16.2

Patented



Mud Box with Two-Gang Ring

Part. No.	Size	Std. Ctn. Qty.	Std. Ctn. Wt. lbs.
►A863D	Mud Box w/ Two-Gang Ring	24	15.8
A863DG	Mud Box w/ Two-Gang Ring & Ground Lug	24	16.6

Patented



Mud Box with 4 Square Ring

• 4 Square Ring not for luminaries.

Part. No.	Size	Std. Ctn. Qty.	Std. Ctn. Wt. lbs.
►A863-4SQ	Mud Box w/ 4 Inch Square Ring	24	15.2

Patented



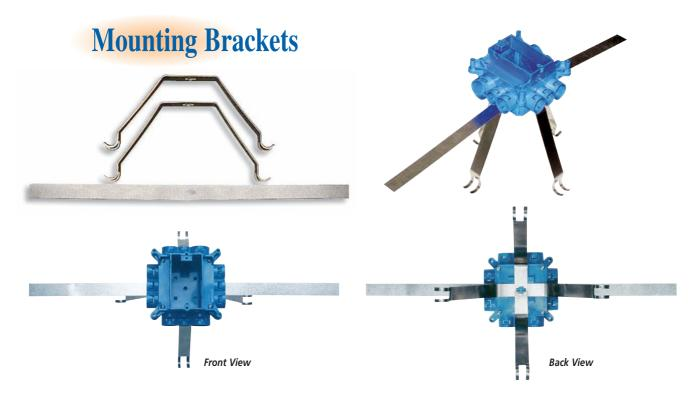
Mud Box Assemblies with Mounting Feet

Carlon Mud Box Assemblies w/ Mounting Feet are specifically engineered and designed for use in Tunnel Form applications. The mounting feet are located on all four corners and allow the box to attach directly to the wall of the form using pop rivets. The pop rivets help keep the box in position during the pour and provide a safe, secure, and rust resistant mount.

Part. No.	Size	Std. Ctn. Qty.	Std. Ctn. Wt. lbs.
A863-4SQF	4-Square Ring	24	17.15
A863CFF	Ceiling Ring	24	16.61
A863CFGF	Ceiling Ring and Ground Lug	24	17.46
A863DF	Double Gang	24	17.42
A863DGF	Double Gang and Ground Lug	24	17.99
A863SF	Single Gang	24	17.15
A863SGF	Single Gang and Ground Lug	24	17.44

Patented

Accessories - Mounting Brackets and ENT Bridge





CARLON EXCLUSIVE...The Carlon ENT Mounting Bracket is specifically designed for use with Carlon ENT Mud Box Assemblies in vertical concrete walls where one- or two-gang boxes are needed. The stainless steel spring-loaded mechanism provides a secure outlet box between concrete forms while the soft steel strap allows for the outlet box to be secured to rebar. The bracket combination assures a straight box opening and a concrete tight fit. Mud Box not included.

Part. No.	Size	Std. Ctn. Qty.	Std. Ctn. Wt. lbs.
A863MB	Mud Box Mounting Kit	1	.98

Patent Pending

ENT Bridge





CARLON EXCLUSIVE...The Carlon ENT Bridge is designed to support long ENT runs in concrete pour applications. This makes pulling wire/cable a snap. Installation is easy...simply mount the ENT bridge, using nails or screws, to the wood deck mounting and snap the ENT into place. The bridge is designed to hold the conduit in place while minimizing dips in the conduit over long runs. The Carlon ENT Bridge is manufactured out of a highly engineered thermoplastic material to provide extra strength and durability, and can accommodate ENT sizes 1/2", 3/4", and 1". (The Carlon ENT bridge can be used with rigid nonmetallic conduit too.)

Part. No.	Size	Std. Ctn. Qty.	Std. Ctn. Wt. lbs.
A293DEF	ENT Bridge	50	9.0

Patented U.S. 7,152,831

Transition Adapters





Male ENT to Schedule 40 & 80 PVC Conduit

CARLON EXCLUSIVE...Carlon Male ENT to Schedule 40 & 80 PVC Conduit Transition Adapters are designed to connect Schedule 40 conduit to Carlon Flex-Plus® Blue ENT boxes and fittings. Simply solvent cement the PVC adapter to the Schedule 40 conduit and snap the adapter into the Carlon's "Quick Connect" snap-in connector on the box or fitting. Carlon Male ENT to Schedule 40 & 80 Adapters are concrete tight and available in sizes 1/2", 3/4" and 1".

Part. No.	Size	Std. Ctn. Qty.	Std. Ctn. Wt. lbs.
A263D	¹ /2" ENT to ¹ /2" Sch. 40 or Sch. 80	100	2.4
A263E	A263E 3/4" ENT to 3/4" Sch. 40 or Sch. 80		3.2
A263F	1" ENT to 1" Sch. 40 or Sch. 80	100	4.5

Patent Pending



ENT to EMT



Carlon ENT to EMT Transition Adapters are designed to easily transition from Carlon Flex-Plus® Blue ENT to EMT using Carlon's "Quick Connect" snap-in design. The EMT is held securely in place using the small screw provided. This helps prevent the EMT from slipping/shifting out of the adapter. All ENT to EMT adapters are manufactured out of polycarbonate material to provide extra strength and durability. They're concrete tight, and available in sizes 1/2", 3/4" and 1".

Part. No. Size		Std. Ctn. Qty.	Std. Ctn. Wt. lbs.
A245D	¹ /2" ENT to ¹ /2" EMT	100	3.4
A245E	A245E 3/4" ENT to 3/4" EMT		4.1
A245F	1" ENT to 1" EMT	100	5.4



Carlon



Reducers

CARLON EXCLUSIVE...Carlon ENT Reducers are designed to provide an easy transition from 1" Carlon ENT to 3/4" ENT or from 3/4" Carlon ENT to 1/2" ENT. They're concrete tight, and manufactured out of polycarbonate material to provide extra strength and durability. Carlon ENT Reducers provide flexibility while on the jobsite by minimizing the need to carry size specific boxes and fittings. Carlon ENT Reducers provide the versatility to convert Carlon fittings and boxes to many different sizes and configurations.

Part. No.	Size	Std. Ctn. Qty.	Std. Ctn. Wt. lbs.
A273DE	³ /4" to ¹ /2"	100	3.2
A273EF	1" to ³ /4"	100	2.4

Patent Pending



Outlet and Switch Boxes - Eccentric Knockouts



Carlon ENT Outlet and Switch Boxes with Eccentric Knockouts are designed to allow selective ENT openings – 1/2", 3/4" and 1" – based on application needs. They provide the largest capacity available in the market today - 22 cu. in. Single Gang, and 38 cu. in. Double Gang – and can be mounted to wood or steel studs. Carlon ENT Outlet and Switch Boxes with Eccentric Knockouts are manufactured out of a highly engineered thermoplastic material to provide extra strength and durability, and are available in single gang and double gang styles. Note: The double gang version is also a 4 square box.





Single Gang - 22 cu. in.

Part. No.	Size	Capacity Cu. in.	Std. Ctn. Qty.	Std. Ctn. Wt. lbs.
A122	Single-Gang	22	25	6.8

Patented U.S. 6,914,187 & D513,495

UI Classified for 2 hour or less fire resistant fire wall assemblies



Combination Two Gang/Four Square Box – 38 cu. in.

Part. No.	Size	Capacity Cu. in.	Std. Ctn. Qty.	Std. Ctn. Wt. lbs.
A238	Two-Gang	38	25	8.9

Patented U.S. 6,914,187 & D519,930

UL Classified for 2 hour or less fire resistant fire wall assemblies

Outlet Box Divider



Carlon ENT Outlet Box Divider is specifically designed for applications where a combined high and low voltage closed back box is needed such as placement in a fire-rated wall. Just slip the divider into place, to give you the split box you need. The Carlon ENT Outlet Box Divider is UL Recognized for use with Carlon A238 Box only.



Part. No.	Size	Std. Ctn. Qty.	Std. Ctn. Wt. lbs.
A238DIV	_	50	1.87

www.carlon.com

Quick Connect Adapters & Couplings





- Carlon one piece ENT Quick Connect Couplings, Threaded Adapters and Snap-In Terminator Adapters are suitable for damp locations.
 Quick Connect Couplings and Threaded Adapters are concrete-tight when used with Carlon ENT.
- All sizes of rigid nonmetallic conduit fittings are compatible with ENT when using ENT cement.
- Rigid nonmetallic conduit fittings are recommended for use with Carlon 1¹/₄" – 2" Flex-Plus Blue ENT.
- Use of ENT Blue Quick-Set Cement is required. See page 13 for details.
- When One Piece Quick Connect Snap-In Terminator Adapters are installed in a concrete application, Carlon's flat sealing washers must be used on the box connection ends.

Couplings



Part. No.	Size	Standard Carton Quantity	Standard Carton Weight (lbs.)
A240D	1/2"	150	2.90
A240E	3/4"	100	3.00
A240F	1"	50	2.30

Threaded Adapters



Part. No.	Size	Standard Carton Quantity	Standard Carton Weight (lbs.)
A243D	1/2"	150	2.55
A243E	3/4"	100	2.30
A243F	1"	50	2.00

Snap-In Adapters



Part. No.	Size	Standard Carton Quantity	Standard Carton Weight (lbs.)
A253D	1/2"	150	2.70
A253E	3/4"	100	2.90
A253F	1"	50	2.30

Rigid Nonmetallic Conduit Adapters and Couplings

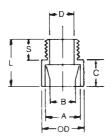




Male Terminal Adapters



For adapting nonmetallic conduits to boxes, threaded fittings, metallic systems. Male threads on one end, socket end on other.



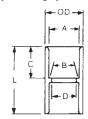
Part No.	Size	Ctn. Qty.	A Typ	B ical	Min. D	Max. OD	С	S Typica	L	Ctn. Wt. (lbs.)
E943D	1/2	150	.852	.836	.597	11/8	5/8	9/16	15/16	2.8
E943E	3/4	125	1.064	1.046	.800	111/32	3/4	9/16	13/8	3.5
E943F	1	50	1.330	1.310	1.018	15/8	1	11/16	1 ²⁵ / ₃₂	3
E943G	11/4	50	1.677	1.655	1.332	21/32	1	3/4	1 15/16	4
E943H	11/2	25	1.918	1.894	1.566	2 5/32	1 ³ /16	3/4	2 ¹ /16	2.5
E943J	2	50	2.393	2.369	2.000	2 21/32	1 ³ /16	3/4	21/8	7

Standard Couplings

All socket fittings should be attached Using Carlon solvent cement. Using Carlon fittings with Carlon nonmetallic conduit insures system integrity.



Socket type for joining nonmetallic conduit.



Part No.	Size	Std. Ctn. Qty.	А Тур	B ical	Min. D	Max. OD	C Typ	L ical	Std. Ctn. Wt. (lbs.)
E940D	1/2	150	.852	.836	.728	1 ⁷ /64	11/16	11/2	4.1
E940E	3/4	100	1.064	1.046	.840	1 ⁵ /16	3/4	15/8	4.4
E940F	1	50	1.330	1.310	1.210	15/8	15/16	2	3.5
E940G	11/4	30	1.677	1.655	1.535	163/64	1	21/8	3.5
E940H	11/2	25	1.918	1.894	1.755	2 ¹⁵ /64	11/8	23/8	3.9
E940J	2	30	2.393	2.369	2.190	247/64	13/16	21/2	5.25

21/2" & 4" Mud Boxes and Covers





• UL Classified for 2 hour or less fire resistant floor/ceiling assemblies



Base Rings

Listed for use with ceiling fans up to 35 lbs. and for fixture support up to 50 lbs.

Part. No.	Size	Std. Ctn. Qty.	Std. Ctn. Wt.
A861	Without ground lug	10	2.5
CA861G	With ground lug	10	2.0



Covers

Part. No.	Size	Std. Ctn. Qty.	Std. Ctn. Wt.
A862D	2 ¹ /2" Deep (¹ /2" KO's)	10	2.5
A862E	21/2" Deep (3/4" KO's)	10	2.1
A864D	4" Deep (1/2" KO's)	10	2.9
A864E	4" Deep (3/4" KO's)	10	2.9
A864F	4" Deep (1" KO's)	10	3.0

Quick Connect Outlet and Switch Boxes



- Suitable for masonry walls
- Meets NEMA OS-2
- UL Classified for 2 hour or less fire resistant wall assemblies

Single Gang – 16 cu. in.



Part. No.	Description	Standard Carton Quantity	Standard Carton Weight (lbs.)
A58381D	3 x 2 ¹ /4 x 3 (¹ /2" KO's)	25	4.6
A58381E	3 x 2 ¹ /4 x 3 (³ /4" KO's)	25	4.6

4 Inch Square – 20 cu. in.



Part. No.	Description	Standard Carton Quantity	Standard Carton Weight (lbs.)
A52151D	4 x 4 x 1 ¹ / ₂ (¹ / ₂ " KO's)	100	22.6
A52151E	4 x 4 x 1 ¹ / ₂ (³ / ₄ " KO's)	100	22.6
A521DE	4 x 4 x 1 ¹ / ₂ (¹ / ₂ " & ³ / ₄ " KO's)	100	22.6

4 Inch Square – 30.3 cu. in.



Part. No.	Description	Standard Carton Quantity	Standard Carton Weight (lbs.)
A52171D	4 x 4 x 2 ³ /8 (¹ / ₂ " KO's)	25	7.6
A52171E	4 x 4 x 2 ³ /8 (³ /4" KO's)	25	7.6
A5217DE	4 x 4 x 2 ³ /8 (1/2" & ³ /4" KO's)	25	7.6

www.carlon.com

ENT Box with Adapters



E42728 Except where noted by ▶



• UL Classified for 2 hour or less fire resistant wall assemblies

4 Inch Square – 24.75 cu. in. ENT Box with Adapters

Part. No.	Description	Standard Carton Quantity	Standard Carton Weight (lbs.)
A5329DE	4 x 4 x 1 ³ / ₄ (¹ / ₂ " & ³ / ₄ " KO's)	50	14.8

Box Back Wall Support

	1
-	The same of the sa
	and the same of th

Part. No.	Description	Standard Carton Quantity	Standard Carton Weight (lbs.)
► A540DS	For use with 1/2" Knockout	100	2.1

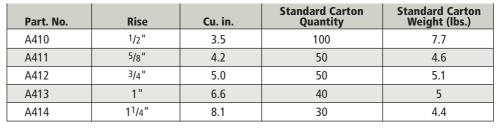
ENT Box Extenders



UL Classified for 2 hour or less fire resistant wall assemblies

Single Gang







Two Gang



Part. No.	Rise	Cu. in.	Standard Carton Quantity	Standard Carton Weight (lbs.)
A400	Blank	-	100	7.7
A420	1/2"	6.1	75	5.0
A421	5/8"	7.4	50	4.2
A422	3/4"	8.8	50	4.8

Round Covers for Octagon Ceiling Boxes



Round Plaster Rings

• Suitable for fixture support • UL Classified for 2 hour or less fire resistant assemblies



Part. No.	Rise	Cu. in.	Standard Carton Quantity	Standard Carton Weight (lbs.)
A471	A471 1/2"		100	3.3
A472	3/4"	4.0	100	3.7

Round Blank Covers

Part. No.	Rise	Cu. in.	Standard Carton Quantity	Standard Carton Weight (lbs.)
E460R-CAR	Blank	-	35	2.2
A470D	Blank with 1/2" KO	-	100	4.7

Quick Connect 4" Octagon Ceiling Boxes

- Carlon ceiling boxes and round plaster rings are produced from a special high heat resistant engineered plastic material developed specifically for fixture support.
- Listed for fixture support up to 50 lbs.
- UL Classified for 2 hour or less fire resistant floor/ceiling assemblies



Ceiling Box – 20.5 cu. in.



Part. No.	Description	Standard Carton Quantity	Standard Carton Weight (lbs.)
A615D	4 - 2 ¹ /8" Deep (¹ /2" KO's)	50	6.4
A615E	4 - 2 ¹ /8" Deep (³ /4" KO's)	50	6.4
A615DE	4 - 2 ¹ /8" Deep (¹ / ₂ " & ³ / ₄ " KO's)	50	6.4



Ceiling Box with J Mount – 20.5 cu. in.

Part. No.	Part. No. Description		Standard Carton Weight (lbs.)	
A615DJ	4 - 2 ¹ /8" Deep (¹ /2" KO's)	50	18.7	



Ceiling Box with L Bracket – 20.5 cu. in.

Part. No.	Description	Standard Carton Quantity	Standard Carton Weight (lbs.)	
A615DL	4 - 21/8" Deep (1/2" KO's)	50	6.4	



Ceiling Box with Adjustable Hanger Bar – 20.5 cu. in. Adjust from 141/4" to 231/4"

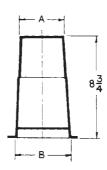
Part. No.DescriptionStandard Carton QuantityStandard Carton Weight (lbs.)A615DH4 - 21/8" Deep (1/2" KO's)2513.6

Concrete Sleeves

Nonmetallic concrete sleeve forms are the easy way to form holes in concrete. They install in seconds with nails, screws or staples and are easily removed. Concrete will not adhere to them. Concrete sleeves are adjustable to any slab thickness.



Part No.	Min. O.D. A	В	Std. Ctn. Qty.	Std. Ctn. Wt. (lbs.)
► E92CSH	11/2	13/4	20	3
► E92CSJ	2	213/32	25	6
► E92CSL	3	313/32	25	8
► E92CSN	4	413/32	18	8
► E92CSP	5	513/32	15	8
► E92CSR	6	613/32	12	8



PVC Conduit Cutters

Small Cutter



For fast, smooth field cuts of 1/2" through 1" Flex-Plus® Blue ENT.

Part No.	Size	Std. Ctn. Qty.
CC120B	8"	10

Medium Cutter



Hand held cutter makes fast square, smooth field cuts on conduit, sizes 1/2" through 11/4". Produces burr-free cut with no shavings. Fits into pocket or pouch.

Part No.	Size	Std. Ctn. Qty.
CC125	9"	12

Large Cutter



For clean cuts of conduit, sizes 1/2" through 2".

Part No.	Size	Std. Ctn. Qty.
CC122	171/2"	1

Tape



Prelubricated, woven polyester tape made from low friction, high abrasion resistant yarns providing a low coefficient of friction. Tape is printed with sequential footage markings for accurate measurements.

Part. No.	Size	Tensile Strength	Reel Lengths
TL14505	1/2"	1250 lbs.	5,000 ft.
TL14510	1/2"	1250 lbs.	10,000 ft.
TL38203	5/8"	1800 lbs.	3,000 ft.
TL38265	5/8"	1800 lbs.	6,500 ft.
TL38210	5/8"	1800 lbs.	10,000 ft.

Other tapes are available. Consult your sales service location for additional information.

Cement

(MSDS sheets available at www.carlon.com)

All Weather - ENT Blue



ENT cement required for use with ENT and Rigid Nonmetallic Conduit fittings

Recommended pipe application and sizes	Set-up time (Evaporation Rate)	Recommended installation temperature	Lap Shear @ 73°F	Viscosity at 75° as manufactured
Required for use with Flex-Plus® Blue ENT (Electrical Nonmetallic Tubing), Riser-Gard®, P&C Flex®, and Carlon PVC fittings. Up through 6" diameter.	-5°-10°F 6-8 minutes 10°-30°F 4-5 minutes 30°-50°F 3-4 minutes 50°-70°F 1-2 minutes 70°-90°F 1/2-11/2 minutes	-5° to 100°F	2 hrs. 350 psi 16 hrs. 800 psi 72 hrs. 1,500 psi	400-700 cps

Part No	Size	Applicator	Description	Ctn. Qty.	Ctn. Wt. (lbs.)
VC9992	Quart	Dauber	All Weather "Quick-Set" Blue	12	29.0

Meets ASTM D-2564

Concrete Encasement Guidelines

- 1. Cut ENT square and cleanly.
- 2. Insert end into fitting, making sure two (2) full corrugations are snapped into fitting beyond flexible tabs (2 clicks).
- 3. ENT should be tied to rebar at 2-3 foot intervals to prevent flotation. Keep ENT straight. Small deflections over a long run may accumulate significant degrees of bend which will affect conductor installation. Suitable materials include wire, tie wraps, and tape.
- 4. When using rigid nonmetallic conduit fittings for concrete tight performance:
- E. Promptly insert ENT into fitting while cement is wet, until the stop is reached, and give a quarter turn.
- F. Do not disturb until joint is set.





- A. Do not use chemical primer or cleaner.
- B. Apply a light, uniform coat of cement labeled for use with ENT on the coupling and ENT.
- C. Do not use a dauber.
- D. Brush excess cement out of ENT grooves.

Specifications

- 1.1 Electrical Nonmetallic Tubing (ENT), is designed to replace EMT, flexible metal conduit or other raceway or cable systems, for installation in accordance with Article 362 of the National Electrical Code, Section 12-1500 of the CEC, other applicable sections of the Code, and local codes.
- 1.2 Any ENT used shall be listed to the requirements of UL Standard UL 1653 in accordance with Article 362 of the NEC and Section 12-1500 of the CEC.
- 1.3 Any ENT used shall meet the requirements of BI National Standard CAN/CSA-C22.2 No. 227.1-UL1653 and shall be Listed/Certified in accordance to the Electrical Codes.
- 1.4 Carlon's ENT shall be installed per the technical assessment prepared by fire cause analysis for use in 1-hour and 2-hour rated construction.
- 1.5 Penetration of fire rated walls, floors or ceilings shall use Classified Through-Penetration Firestop Systems described in the current Underwriters Laboratories Fire Resistance Directory.
- 1.6 Fittings and outlet boxes shall be designed for use with ENT shall be listed. All fittings, boxes and accessories shall be from one manufacturer.
- 1.7 Only Carlon ENT Blue cement recommended specifically for use with ENT and rigid nonmetallic fittings shall be used.
- 1.8 Unless indicated differently on drawings, ENT systems shall be color coded: BLUE for branch and feeder circuit wiring, YELLOW for communications, and RED for fire alarm and emergency systems, or colors can designate different voltages.
- 1.9 ENT, fittings, and accessories shall be manufactured by Carlon.

Features

- Recognized for use with PVC rigid nonmetallic conduit fittings with all sizes of ENT
- ENT rated for 90°C conductors US, and 75°C Canada
- One piece ENT Coupling, Threaded Terminator and RNC Transition Fitting are rated concrete tight without tape
- Recognized for use in 2-hour fire resistive nonload bearing and load bearing wall assemblies
- Recognized for use in 1-hour fire resistive nonload bearing wall assemblies
- Recognized for use in a fire resistive ceiling assembly (up to 3 hours)
- Recognized for Through-Penetration Firestop systems as classified by UL to meet ICC building codes.
- Conductors easily push through the raceway (up to approximately 50 feet)*
- For use in buildings in accordance with NEC Article 362 / CEC Section 12-1500
- Outside Diameters meet IPS Dimensions
- Storage -4°F to 158°FHandling -4°F to 104°F

Approved Uses:

- Concrete slab NEC Article 362 / CEC Section 12-1500
- Walls wood stud, masonry and metal stud NEC Article 362 / CEC Section 12-1500
- Ceilings permanent or dropped (free air only) NEC Article 362 / CEC Section 12-1500
- Exposed NEC Article 362 / CEC Section 12-1500
- Public Assembly NEC Section 518.4, in nonfire rated and certain five rated structures
- Prewired NEC Article 362 / CEC Section 12-1500
- Classified by UL 1479 for Through Penetration Firestop Systems in UL Guide Category XHEZ and current UL Fire Resistance Directory
- Three hour rated floor/ceiling assemble
- Raised Floors NEC Section 645.5(D)(2)
- Exposed or concealed in building above three floors when a fire sprinkler system is installed in accordance with NFPA 13 NEC Section 362.10(2)
- For use in residential attics up to 3 feet above the bottom of the ceiling joist.
- Maximum ambient temperature 140°F (60°C)

Typical Applications:

- Residential: Low or high rise multi or single family
- Commercial: Low or high rise office, retail, hotel/motel, restaurant, etc.
- Nursing Homes/Hospitals in nonpatient care areas only
- Schools, classrooms, dormitories, offices
- Fire Alarm Systems
- Recreational vehicles and parks
- Solar Photovoltaic systems
- Marinas and boatyards
- Other uses per the current NEC and CEC

Carlon[®]

In USA, contact:
25701 Science Park Drive • Cleveland, Ohio 44122
1-800-3-CARLON (1-800-322-7566) • In Ohio, (216) 464-3400
Fax: (216) 766-6444
TDD/Hearing Impaired Access (216) 831-5918
www.carlon.com

2B43 1/08 © Lamson & Sessions 2008